

# **INSTALLATION AND CARE GUIDE**

MARCO TOWEL BAR

E058029 E058030 E058060





Designed By: RAMON ESTEVE | SPAIN

Model: E058029 E058030

E058060

# **PRE-INSTALLATION**

# **Tools Required**













# **Materials Included**

- 2 hex screws
- 1 allen wrench

Designed By: RAMON ESTEVE | SPAIN

Model: E058029

E058030 E058060

#### **INSTALLATION**

**Step 1:** Position the towel bar between the front part of the metal frame.

#### See Figure 1.

**NOTE**: E058030 only works with the 63" metal frame. It can be placed either on left or right side.

When pairing with 30" Marco Drawer E056134 and 63" single trough sinktop E052463-1-A01, towel bar E058030 can only be placed on the left.

#### See Figure 2.



Secure the towel bar on each side using the hex screws and allen wrench provided.

Figure 1.

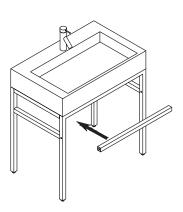
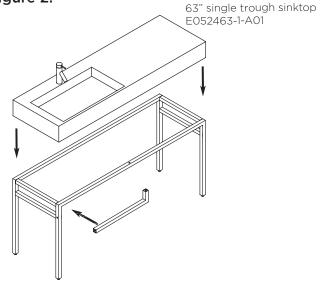


Figure 2.



Designed By: RAMON ESTEVE | SPAIN

Model: E058029

E058030 E058060

**Step 3:** Cover each hex screw with a plastic cap.

## See Figure 3.

**NOTE**: If installing E058030, then use one hex screw from the side and other hex screw from the top.

Only the side hex screw will require a plastic cap.

## See Figure 4.



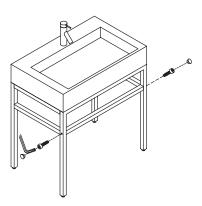
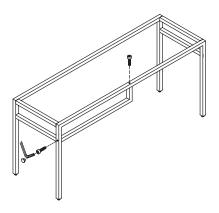


Figure 4.





E058060



Designed By: RAMON ESTEVE | SPAIN

Model: E058029 E058030

#### PRODUCT CARE AND MAINTENANCE

The fine furniture finish of your new vanity, mirror or other bathroom accessories are designed to protect against normal home use. With proper care, your product will provide years of use and beauty in your home.

#### **General Care Tips**

- Test cleaning product on small, discrete area prior to applying to entire surface.
- Wipe surfaces frequently with dry, soft, non-abrasive and lint-free towel.
- Do not allow liquids and moisture to accumulate on the surface of products.
- For warranty information, please visit our website at www.ronbow.com or contact the Customer Service Department at (510) 713-1188.

**DISCLAIMERS:** Effectiveness of cleaning your Ronbow products is dependent on various factors that include: water temperature, concentration and/or amounts of cleansers. Because of these many different conditions, Ronbow cannot guarantee that the above Product Care & Maintenance methods will effectively clean your product.

