SHOWER Traditional Exposed Thermostatic Tub and Shower System - w/Metal Handshower Handle



CD2.11-C2S



Information

- 1/2" Thermostatic Valve
- Stop/Volume Control Valves
- Showerhead, 12" shower arm, flange
- Includes matching handshower w/ metal handle
- Includes 59" shower hose
- Showerhead Features No-Clog, Easy-Clean Spray Nozzles
- Flow Rates: showerhead ≤2.0 max gpm, handshower ≤1.5 max gpm
- CALGreen

G-8410





Information

- Sunflower shape
- 112 no-clog, easy-clean rubber spray nozzles
- Metal ball-joint allows for showerhead angle adjustment
- Showerhead flow rate ≤ 1.8 max gpm
- Recommend use with ceiling shower arm
- Recommended for use at no more than 10 degrees tilt
- CALGreen



Olive Bronze



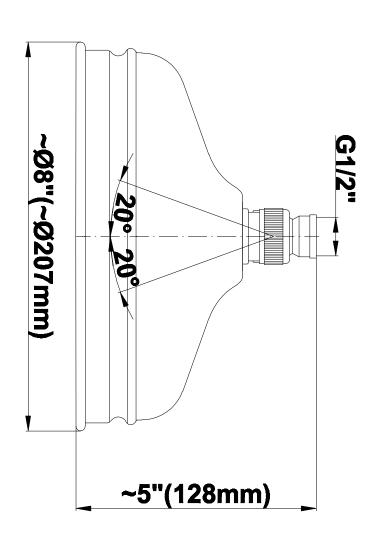
Polished Chrome



Polished Nickel



Steelnox® (Satin Nickel)









Olive Bronze



Polished Chrome

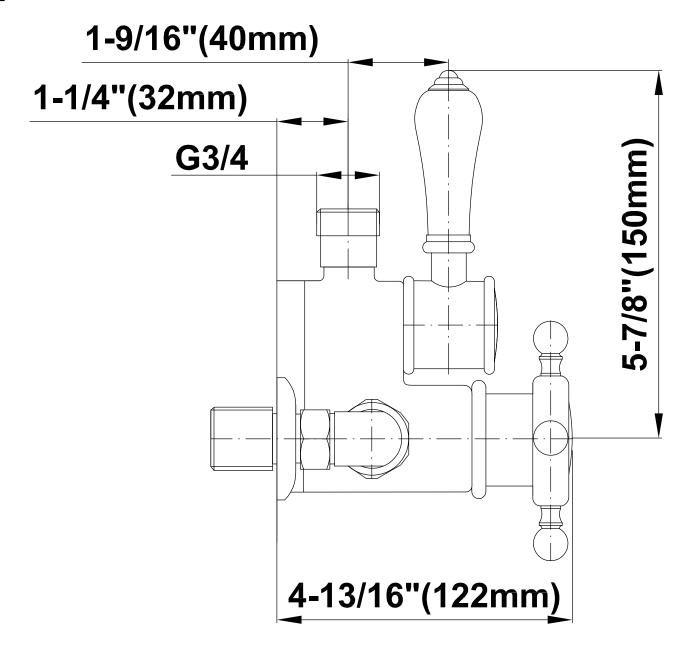


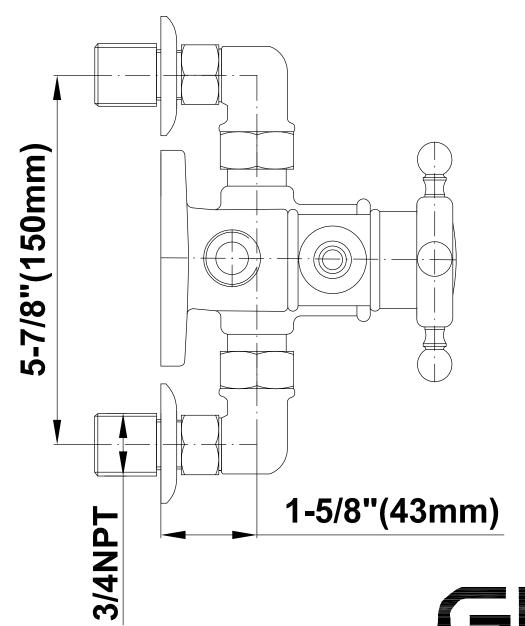
Polished Nickel



Steelnox® (Satin Nickel)

G-8900 Exposed Thermostatic Valve









Information

- Includes matching handshower w/ceramic handle
- Includes 59" shower hose
- Optional Metal Handshower Handle Use code CD2.11-***-**
- CALGreen



Olive Bronze



Polished Chrome

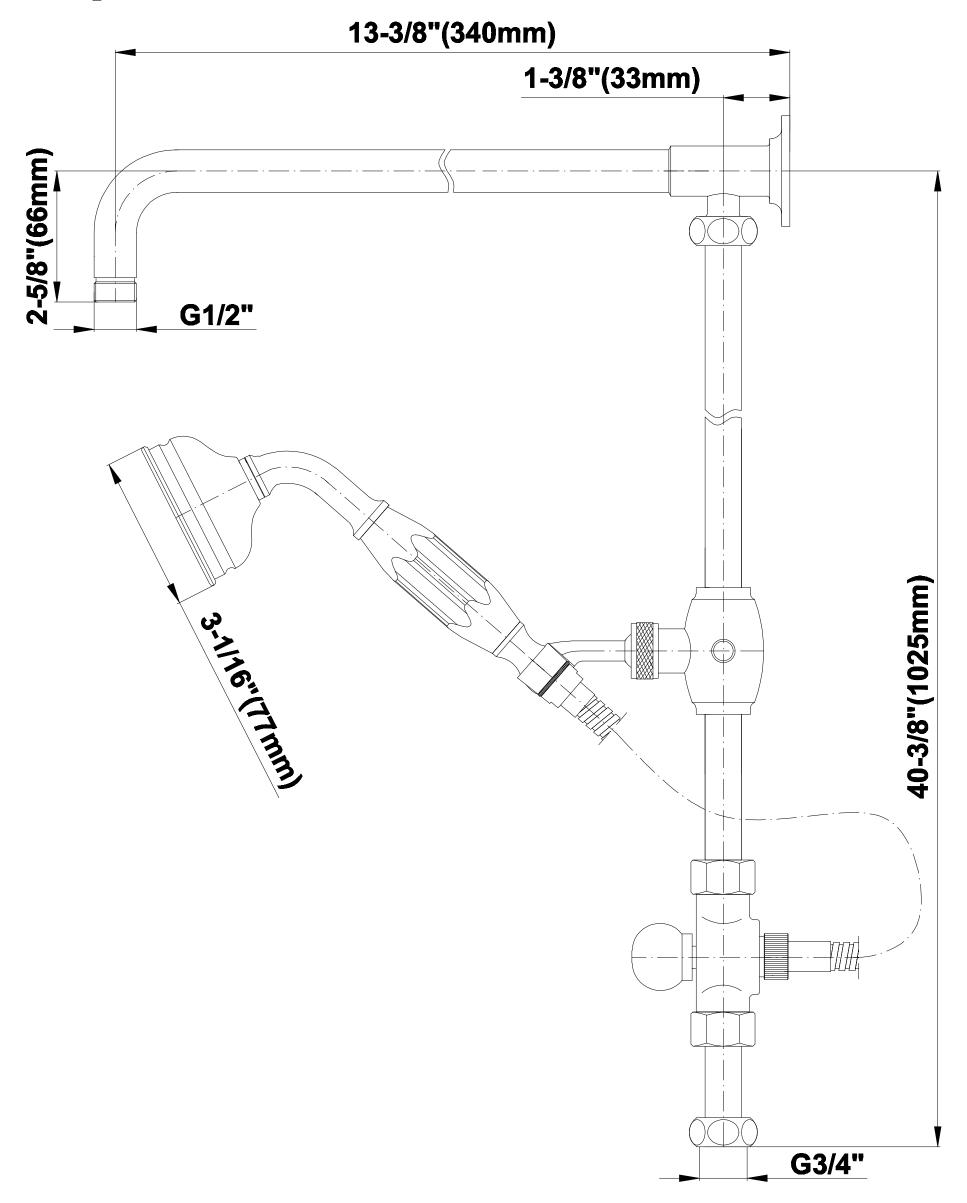


Polished Nickel



Steelnox® (Satin Nickel)

G-8932 Exposed Riser





SHOWER Traditional Exposed Thermostatic Tub and Shower System - w/Metal Handshower Handle



CD2.11-LC1S



Information

- 1/2" Thermostatic Valve
- Stop/Volume Control Valves
- Showerhead, 12" shower arm, flange
- Includes matching handshower w/ metal handle
- Includes 59" shower hose
- Showerhead Features No-Clog, Easy-Clean Spray Nozzles
- Flow Rates: showerhead ≤2.0 max gpm, handshower ≤1.5 max gpm
- CALGreen

G-8410





Information

- Sunflower shape
- 112 no-clog, easy-clean rubber spray nozzles
- Metal ball-joint allows for showerhead angle adjustment
- Showerhead flow rate ≤ 1.8 max gpm
- Recommend use with ceiling shower arm
- Recommended for use at no more than 10 degrees tilt
- CALGreen



Olive Bronze




Polished Chrome



Polished Nickel



Steelnox® (Satin Nickel)









Olive Bronze



Polished Chrome





Polished Nickel



Steelnox® (Satin Nickel)

G-8900 Exposed Thermostatic Valve









Information

- Includes matching handshower w/ceramic handle
- Includes 59" shower hose
- Optional Metal Handshower Handle Use code CD2.11-***-**
- CALGreen



Olive Bronze



Polished Chrome




Polished Nickel



Steelnox® (Satin Nickel)

G-8932 Exposed Riser





SHOWER Traditional Exposed Thermostatic Tub and Shower System - w/Metal Handshower Handle

CD2.11-LM34S





Information

- 1/2" Thermostatic Valve
- Stop/Volume Control Valves
- Showerhead, 12" shower arm, flange
- Includes matching handshower w/ metal handle
- Includes 59" shower hose
- Showerhead Features No-Clog, Easy-Clean Spray Nozzles
- Flow Rates: showerhead ≤2.0 max gpm, handshower ≤1.5 max gpm
- CALGreen

G-8410





Information

- Sunflower shape
- 112 no-clog, easy-clean rubber spray nozzles
- Metal ball-joint allows for showerhead angle adjustment
- Showerhead flow rate ≤ 1.8 max gpm
- Recommend use with ceiling shower arm
- Recommended for use at no more than 10 degrees tilt
- CALGreen



Olive Bronze




Polished Chrome



Polished Nickel



Steelnox® (Satin Nickel)









Olive Bronze



Polished Chrome





Polished Nickel



Steelnox® (Satin Nickel)

G-8900 Exposed Thermostatic Valve









Information

- Includes matching handshower w/ceramic handle
- Includes 59" shower hose
- Optional Metal Handshower Handle Use code CD2.11-***-**
- CALGreen



Olive Bronze



Polished Chrome



Polished Nickel



Steelnox® (Satin Nickel)

G-8932 Exposed Riser

