

Elkay Lustertone Stainless Steel 29" x 22" x 6-1/2" Equal Double Bowl Top Mount Sink with Perfect Drain

Model(s) LRAD292265PD

PRODUCT SPECIFICATIONS

Elkay Lustertone Stainless Steel 29" x 22" x 6-1/2", Equal Double Bowl Top Mount Sink with Perfect Drain. Sink is manufactured from 18 gauge 304 Stainless Steel with a Lustrous Highlighted Satin finish, Rear Center drain placement, and Full spray sides and bottom.

Installation Type:	Top Mount
Material:	304 Stainless Steel
Special Features:	Perfect Drain
Finish:	Lustrous Highlighted Satin
Gauge:	18
Sound Deadening:	Full spray sides and bottom
Number of Bowls:	2
Sink Dimensions:	29" x 22" x 6-1/2"
Bowl 1 Dimensions:	11-1/2" x 16" x 6-3/8"
Bowl 2 Dimensions:	11-1/2" x 16" x 6-3/8"
Drain Size:	3-3/8" (86mm)
Drain Location:	Rear Center
Minimum Cabinet Size:	33"
Mounting Hardware:	Part # 64090012 included for
	countertops up to 3/4" (19mm) thick
Cutout Template #:	<u>1000001279</u>

Template is available for download at elkay.com

Cutout Dimensions for Top Mount Installation:

28-3/8" x 21-3/8" (721mm x 543mm) with 1-1/2" (38mm) corner radius

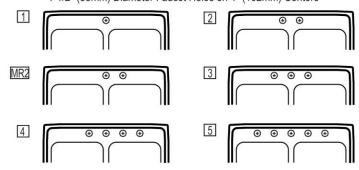



This sink is compliant to ADA and ANSI/ICC A117.1 accessibility requirements when installed according to the requirements outlined in these standards.

Perfect Drain: Seamlessly welded stainless steel collar eliminates the gap between a traditional drain and the sink for a sanitary and gap free installation. An InSinkErator® garbage disposer can be installed on either sink bowl for user convenience. **Patent Pending**

Hole Drilling Configurations:

1-1/2" (38mm) Diameter Faucet Holes on 4" (102mm) Centers







Included with Product: Two LKPD1 Perfect Drain Strainer
Assemblies

AMERICAN PRIDE. A LIFETIME TRADITION. Like your family, the Elkay family has values and traditions that endure. For almost a century, Elkay has been a family-owned an

endure. For almost a century, Elkay has been a family-owned and operated company, providing thousands of jobs that support our families and communities.



Sinks are listed by IAPMO® as meeting the applicable requirements of the Uniform Plumbing Code®, International Plumbing Code®, and National Plumbing Code of Canada.

Product Compliance: ADA & ICC A117.1

ASME A112.19.3/CSA B45.4 BUY AMERICAN ACT

Accessory: ASME A112.18.2/CSA B125.2

Clean and Care Manual (PDF)

Installation Instructions (PDF) - 74180147

Installation Instructions (PDF) - 74180289_Disposer Installation Instructions (PDF) - 74180340-USA Drain

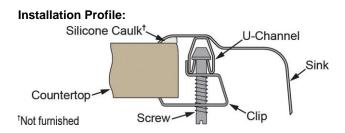
Limited Lifetime Warranty (PDF)

Similar models are available with: Quick-Clip Mounting System



Elkay Lustertone Stainless Steel 29" x 22" x 6-1/2" Equal Double Bowl Top Mount Sink with Perfect Drain

Model(s) LRAD292265PD

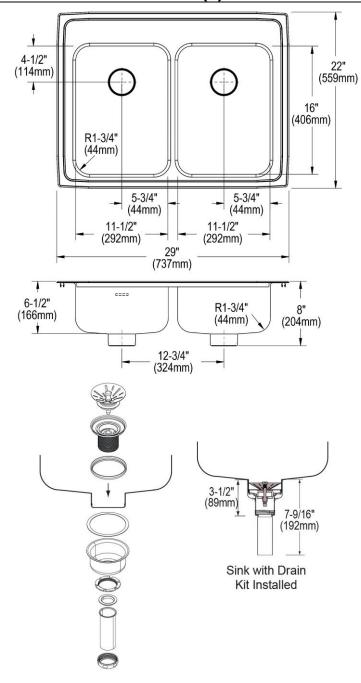


OPTIONAL ACCESSORIES

Bottom Grid:	LKWOBG1116SS
Drain:	LKDS99, LKDS35
Faucet:	LKGT1041, LKGT2041
Hardware:	LK364, LK463
Rinsing Basket:	LKWRB1116SS
Sinkmate:	LKSM17, LKSMHOOK,
	LKSMSPONGE, LKSMHSL
Soap Dispenser:	LKGT1054



InSinkErator, Quick Lock and the mounting collar configuration are trademarks of Emerson Electric Co.



In keeping with our policy of continuing product improvement, Elkay reserves the right to change product specifications without notice. Please visit elkay.com for the most current version of Elkay product specification sheets. This specification describes an Elkay product with design, quality, and functional benefits to the user. When making a comparison of other producers' offerings, be certain these features are not overlooked.