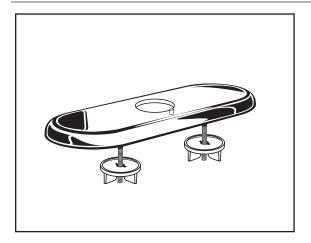


DECK PLATE SELECTRONIC® INTEGRATED FAUCETS



MODEL NUMBER:

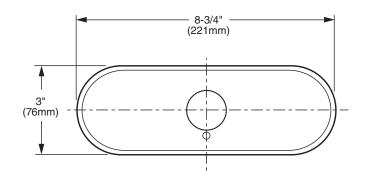
☐ 705P.400 4" Deck Plate
Solid brass with 1/4" fixation bolts.
Polished Chrome finish.

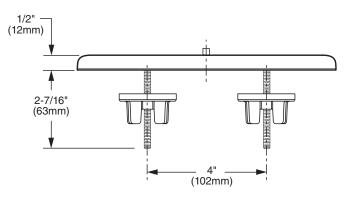
GENERAL DESCRIPTION:

Solid brass deck plate for use with single post Selectronic integrated (705x series) faucets. Center fixation pin prevents the faucet spout from rotating. 1/4" fixation bolts with quick spin nuts secure the plate to the deck.

PRODUCT FEATURES:

- For use with single post Selectronic Integrated faucets (705x series)
- Solid brass construction
- Center fixation pin prevents the faucet spout from rotating
- 1/4" fixation bolts with quick spin nuts secure the plate to the deck
- Dimensions: 8-3/4" x 3" x 1/2" (221mm x 76mm x 12mm)
- NOT FOR USE ON LUCERNE SINKS





SUGGESTED SPECIFICATION:

The deck plate shall be solid brass construction with center fixation pin to prevent the faucet spout from rotating. 1/4" fixation bolts with quick spin nuts. Fitting shall be American Standard Model # 705P.400.002.

© 2013 AS America Inc.