

COLONY SOFT

TWO-HANDLE LAUNDRY FAUCET

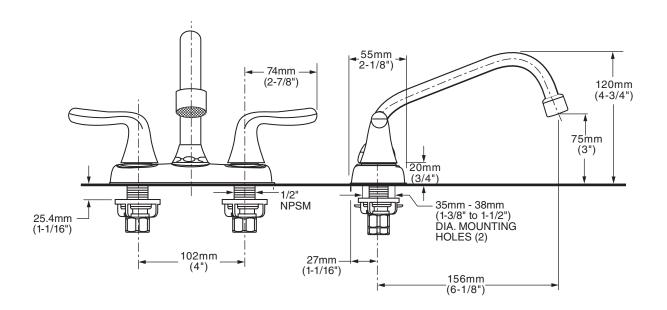
WITH BRASS SWING SPOUT



2475.550 Shown

MODEL NUMBER:

- 2475.550 Centerset Laundry Sink Faucet Lever handles. Aerator.
- 2475.550.F15 Centerset Laundry Sink Faucet Lever handles. Aerator.
- 2475.540 Centerset Laundry Sink Faucet Lever handles. Hose end.



GENERAL DESCRIPTION:

Durable brass construction. 1/4 turn washerless ceramic disc valve cartridges. One-half inch male inlet shanks with brass coupling nuts. Brass swivel spout (360° rotation). Available with hose end or aerator with 2.2 gpm/8.3 L/min. maximum flow rate, 1.5 gpm/5.7 L/min. maximum flow rate for F15 models.

PRODUCT FEATURES:

Ceramic Disc Valve Cartridges: Assures a lifetime of drip-free performance.

Solid Brass Construction: Durable, Ideal for prolonged contact with water.

Low Lead: Meets NSF Standard 61/Section 9 & Prop 65 lead requirements.

Choice of Spout End: Hose end or Aerator.

SUGGESTED SPECIFICATION:

Two-handle centerset laundry sink faucet shall be brass construction with brass inlet shanks and coupling nuts. Shall also feature 1/4 turn washerless ceramic disc valve cartridges. Fitting shall be American Standard Model # 2475.5_

Revised 3/14 © 2014 AS America Inc.



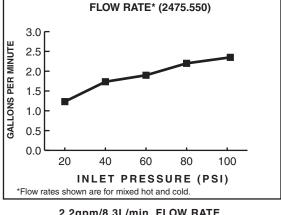
COLONY SOFT

TWO-HANDLE LAUNDRY FAUCET WITH BRASS SWING SPOUT

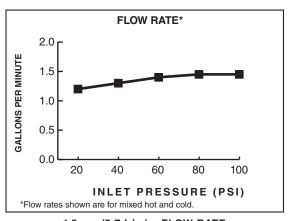
CODES AND STANDARDS

These products meet or exceed the following codes and standards:

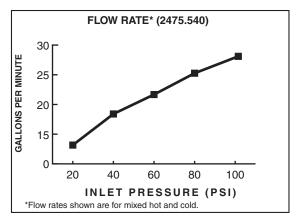
ANSI A117.1 ASME A112.18.1 CSA B 125 NSF 61/Section 9



2.2gpm/8.3L/min. FLOW RATE



1.5gpm/5.7 L/min. FLOW RATE



		Finish
Product		Polished Chrome
Number	Description	002
2475.540	Laundry Sink faucet. Lever handles. Hose end.	
2475.550	Laundry Sink faucet. Lever handles. Aerator - 2.2 gpm/8.3 L/min. maximum flow rate	
2475.550.F15	Laundry Sink faucet. Lever handles. Aerator - 1.5 gpm/5.7 L/min. maximum flow rate	

Meets the American Disabilities Act Guidelines and ANSI A117.1 Requirements for the physically challenged.

Revised 3/14 © 2014 AS America Inc.