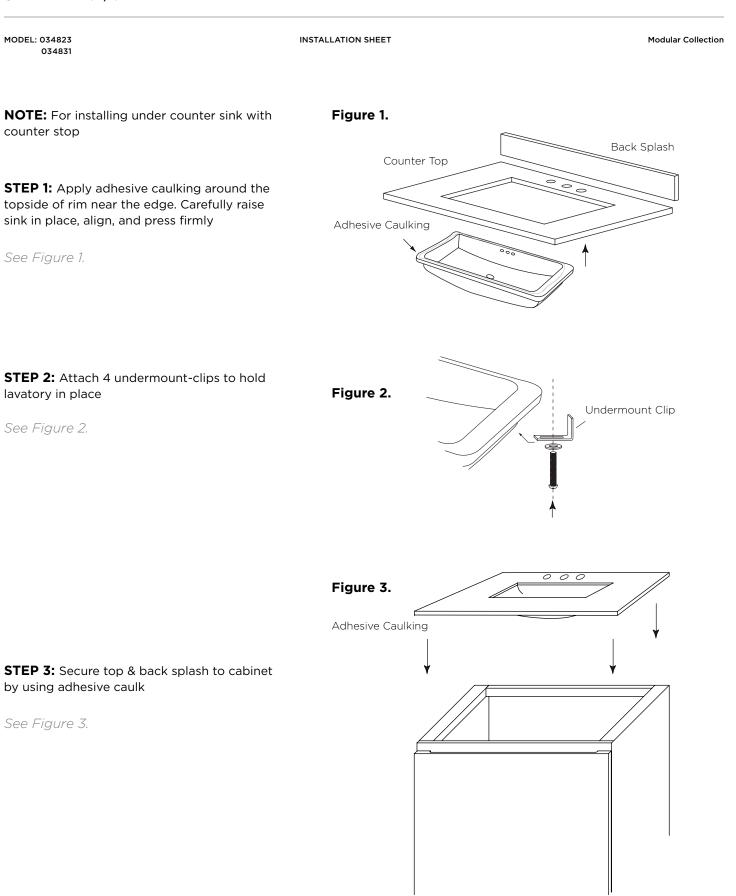
JENNA 23" / 31"

ROUBOM



MODEL: 034823 034831 INSTALLATION SHEET

Figure 1.

Modular Collection

NOTE: For installing under counter sink with WideAppeal Top.

STEP 1: DO NOT DISCARD WOODEN INSTALLATION BRACKET!

- Make sure wooden installation bracket is safely secure
- Install under counter sink by following specific sink installation

See Figure 1.

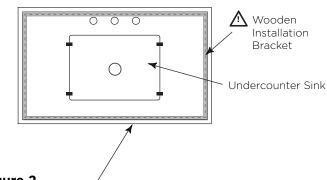
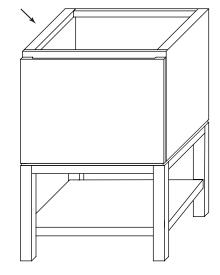


Figure 2.





- For best results, clean the mounting
- surfaces with a dry cleaning cloth
- To prevent over flow of adhesive, use masking tape to tape off the edges of the cabinet and the counter top



STEP 3: Apply adhesive on wood bracket and mounting surfaces of the cabinet

See Figure 2.

Figure 3.

STEP 4: Carefully place countertop on to the cabinet, align, and press firmly

See Figure 3.

