0.5GPF Low Consumption Washout Urinal

FEATURES

- Compact urinal with concealed integral trap
- Washout flush action with 3/4" top or back spud inlet
- 0.5 GPF with any flush valve shown below

MODELS

- UT447E
 Urinal with 3/4" top spud inlet
- UT447EV Urinal with 3/4" back spud inlet

ADDITIONAL ITEMS

 THU3017 Stainless Steel Urinal Drain Cover


FLUSH VALVES			
EcoPower [®]		Manual	
TEU1LA12#CP	0.5GPF	TMU1LN12#CP	0.5GPF
TEU2LA11#SS	0.5GPF		
TEU3LA11#SS	0.5GPF		

COLORS/FINISHES

Standard #01 Cotton #03 Bone #12 Sedona Beige

PRODUCT SPECIFICATION

The wall-mounted, ADA compliant, low consumption washout urinal shall be 0.5GPF/1.9LPF when paired with a 0.5GPF flushometer valve and 1.0GPF/3.8LPF when paired with 1.0GPF/3.8LPF flushometer valve. Urinal specified shall be model UT447E______.



CODES/STANDARDS

- Meets and exceeds ASME A112.19.2/CSA B45.1,
- Certifications: IAPMO(cUPC), State of Massachusetts, City of Los Angeles
- Code compliance: UPC, IPC, NSPC, NPC Canada, and others
- ADA compliant







0.5GPF Low Consumption Washout Urinal

SPECIFICATIONS

Water Use
 Flush System
 Washout flush action
 Warranty
 One Year Limited Warranty

Material
Min. Water Pressure
Height (Urinal Only)
Width
Vitreous china
15 psi (flowing)
27-3/16"
18"

• Rim 14"

• Shipping Weight UT447E(V) - 60lbs

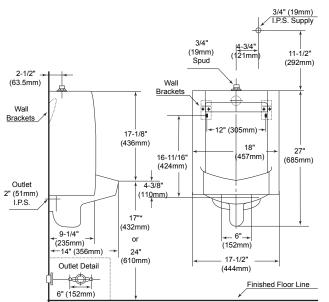
Shipping Dimensions UT447E(V)

29-7/8" L x 16-3/4" W x 19-1/8" H

INSTALLATION NOTES

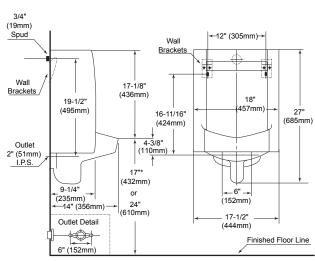
Adjust angle stop accordingly to prevent overflow. Confirm with local codes and standards for floor drain requirement.

UT447E



*For ADA installation refer to local codes

UT447EV



*For ADA installation refer to local codes



These dimensions and specifications are subject to change without notice