TOTO_®

ABR974

Guinevere[®] 6' Air Bath[™]

FEATURES

- 71-1/2" x 38" x 24-3/8"
- Luxuriously deep bathing well
- Cast-acrylic construction provides high durability
- Slip-resistant surface
- 1hp ultra-quiet blower
- 300 watt heated air injection system
- Final purge/drying cycle to clean each air jet
- Optional solid brass grab bar with various finishes
- LED lighting
- Multi-functional remote Normal Mode: Fully adjustable massage level for just the right amount of comfort Pulsating Mode: Powerful, penetrating massage Oscillation Mode: Wave-like, soothing massage

MODELS

- ABR974T Acrylic bathtub. Slip-resistant surface. left blower
- ABR974S Acrylic bathtub. Slip-resistant surface. right blower

COLORS/FINISHES

- Shell Color #01 Cotton #12 Sedona Beige
- Grab Bar #CP Polished Chrome #BN Brushed Nickel #PN Polished Nickel
- Jet Trim Color matched caps

CODES/STANDARDS

- Meets and exceeds ASME A112.19.7M, CSA B45.10, UL 1795, CSA C22.2 #218.2
- Certifications: IAPMO(cUSPC), Intertek/ETL, State of Massachusetts, City of Los Angeles and others
- Code Compliance: USPC, IPC, NSPC, NPC Canada, and others





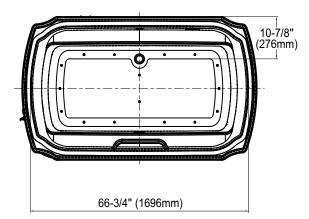
PRODUCT SPECIFICATION

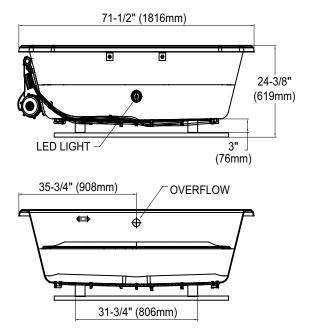
The TOTO® Guinevere® Air Bath[™] shall have a luxuriously deep bathing well. The Air Bath shall have a cast-acrylic construction that provides high durability with a slip-resistant surface. The Air Bath shall have a 1hp ultra-quiet blower, a 300 watt heated air injection system and a final purge/drying cycle to clean each air jet. The Air Bath shall have an optional solid brass grab bar with various finishes, LED lighting and a multi-functional remote. Air Bath shall be **TOTO Model ABR974_____.**

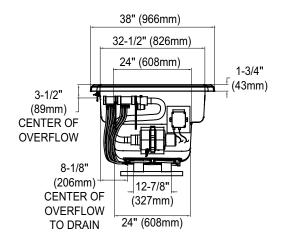
Guinevere[®] 6' Air Bath[™]

SPECIFICATIONS

- 71-1/2"L x 38"W Size
- 20" Depth
- Water Depth
- 15.3"
- Warranty 1 Year Limited Warranty on
 - acrylic tub
 - 1 Year Limited Warranty on components and parts
 - Cast Acrylic
- Material Electrical Requirements 15 AMP; 120V w/ GFCI
- Shipping Weight 140 lbs.
- 74"L x 44"W x 27"H Shipping Dimensions
- Gallons 98 to overflow







TOTO_®

These dimensions and specifications are subject to change without notice

INSTALLATION NOTES

Floor support under bath must provide a minimum of 75 lbs/square foot (366 kg/square meter) loading.