MODEL: 217732-1-WH SPECIFICATION SHEET SINKS FOR ABOVE COUNTER 217732-8-WH

Ceramic vessel with overflow

Codes/Standards Applicable

Specified model meets or exceeds the following:

- ASME A112.19.2
- IAPMO/cUPC®
- CSA B45
- CMR 248

Available Colors:

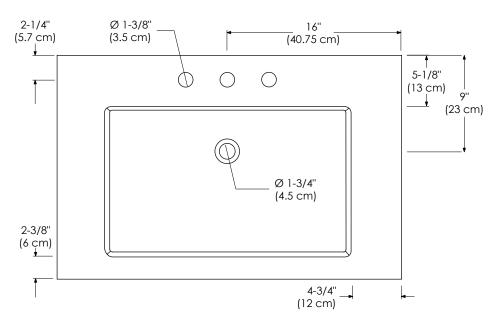
WHITE \mathbb{WH}

Faucet:

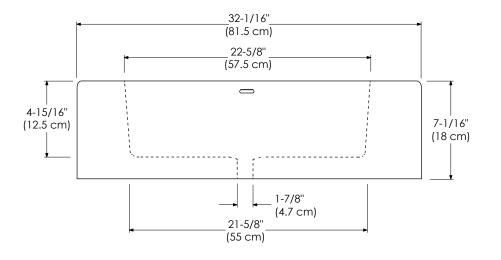
SINGLE FAUCET HOLE

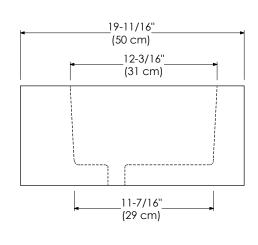
8" WIDESPREAD

TOP VIEW



FRONT VIEW SIDE VIEW





By IAPMO, ceramic lavatory warpage is defective only if warpage of flat slab out of horizontal plane exceeds 6.3 mm/m (0.25 in/ft) on all sizes OR warpage on back of lavatories that are attached to the wall exceeds 3 mm (0.13 in).

