MODEL: 200360-WH 200360-MB SPECIFICATION SHEET SELF-RIMMING SINKS 200360-BI 200360-PG

Ceramic self-rimming vessel with overflow

Codes/Standards Applicable

200360-BL 200360-CG

Specified model meets or exceeds the following:

200360-SB

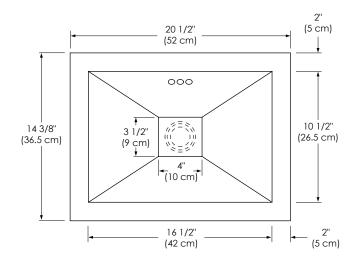
- ASME A112.19.2
- IAPMO/cUPC®
- CSA B45
- CMR 248

Available Colors:

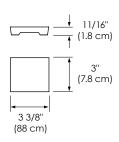
WHITE WH MEDIUM BLUE MB
BISUCIT BI PEAR GREEN PG
BLACK BL SKY BLUE SB

COOL GRAY CG

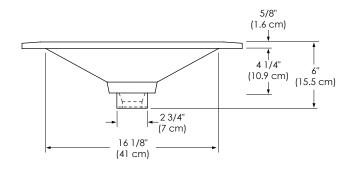
TOP VIEW



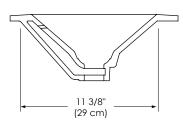
DRAIN COVER



FRONT VIEW



SIDE VIEW



By IAPMO, ceramic lavatory warpage is defective only if warpage of flat slab out of horizontal plane exceeds 6.3 mm/m (0.25 in/ft) on all sizes OR warpage on back of lavatories that are attached to the wall exceeds 3 mm (0.13 in).