MODEL: 200223-WH SINKS FOR ABOVE COUNTER

Ceramic vessel with overflow and faucet deck

Codes/Standards Applicable

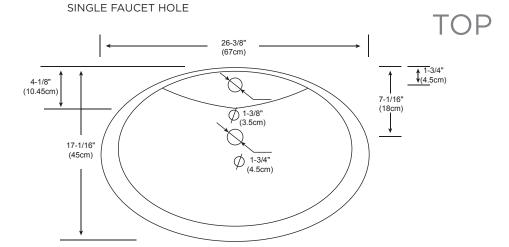
Specified model meets or exceeds the following:

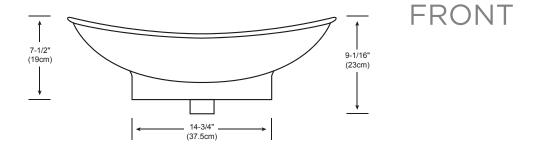
- ASME A112.19.2
- IAPMO/cUPC®
- CSA B45
- CMR 248

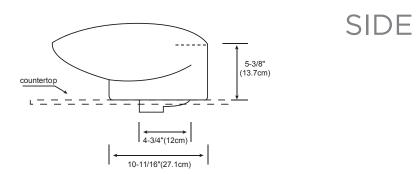
Available Colors:

Faucet:

WHITE \mathbb{WH}







By IAPMO, ceramic lavatory warpage is defective only if warpage of flat slab out of horizontal plane exceeds 6.3 mm/m (0.25 in/ft) on all sizes OR warpage on back of lavatories that are attached to the wall exceeds 3 mm (0.13 in).