MODEL: 200104-WH

Ceramic vessel with overflow

Codes/Standards Applicable

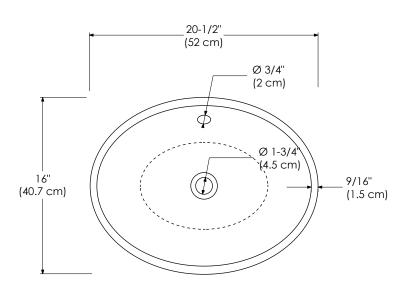
Specified model meets or exceeds the following:

- ASME A112.19.2
- IAPMO/cUPC®
- CSA B45
- CMR 248

Available Colors:

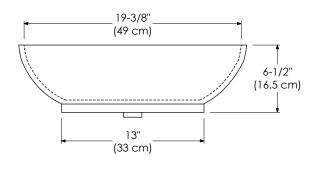
WHITE WH

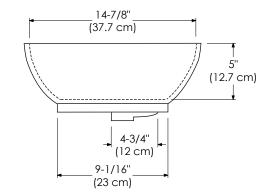
TOP VIEW



FRONT VIEW

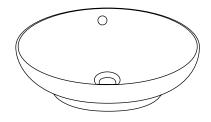
SIDE VIEW





ROUBOM

SINKS FOR ABOVE COUNTER



By IAPMO, ceramic lavatory warpage is defective only if warpage of flat slab out of horizontal plane exceeds 6.3 mm/m (0.25 in/ft) on all sizes OR warpage on back of lavatories that are attached to the wall exceeds 3 mm (0.13 in).

SPECIFICATION SHEET