## ROUND CERAMIC VESSEL

## MODEL: 200008-WH

Ceramic vessel without overflow

## Codes/Standards Applicable

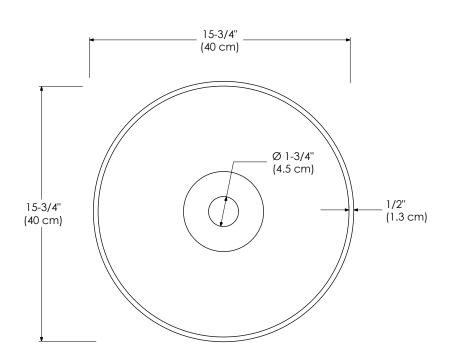
Specified model meets or exceeds the following:

- ASME A112.19.2
- IAPMO/cUPC®
- CSA B45
- CMR 248

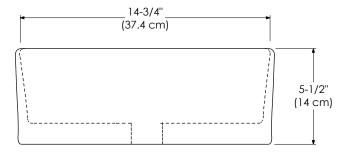
Available Colors:

WHITE WH

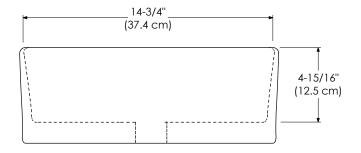
TOP VIEW



FRONT VIEW

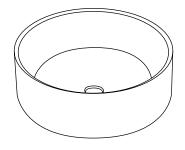


SIDE VIEW



ROUBOM

SINKS FOR ABOVE COUNTER



By IAPMO, ceramic lavatory warpage is defective only if warpage of flat slab out of horizontal plane exceeds 6.3 mm/m (0.25 in/ft) on all sizes OR warpage on back of lavatories that are attached to the wall exceeds 3 mm (0.13 in).

PRODUCT SPECIFICATION

SPECIFICATION SHEET

REV. JAN, 2014