## **RECTANGLE CERAMIC VESSEL**

## MODEL: 200003-WH

Ceramic vessel without overflow

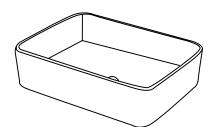
## **Codes/Standards Applicable**

Specified model meets or exceeds the following:

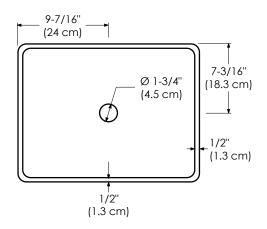
- ASME A112.19.2
- IAPMO/cUPC®
- CSA B45
- CMR 248

Available Colors:

 $\mathsf{WHITE} \lor \mathsf{WH}$ 

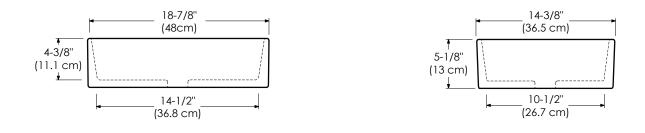


TOP VIEW



FRONT VIEW

SIDE VIEW



SPECIFICATION SHEET

By IAPMO, ceramic lavatory warpage is defective only if warpage of flat slab out of horizontal plane exceeds 6.3 mm/m (0.25 in/ft) on all sizes OR warpage on back of lavatories that are attached to the wall exceeds 3 mm (0.13 in).

SINKS FOR ABOVE COUNTER