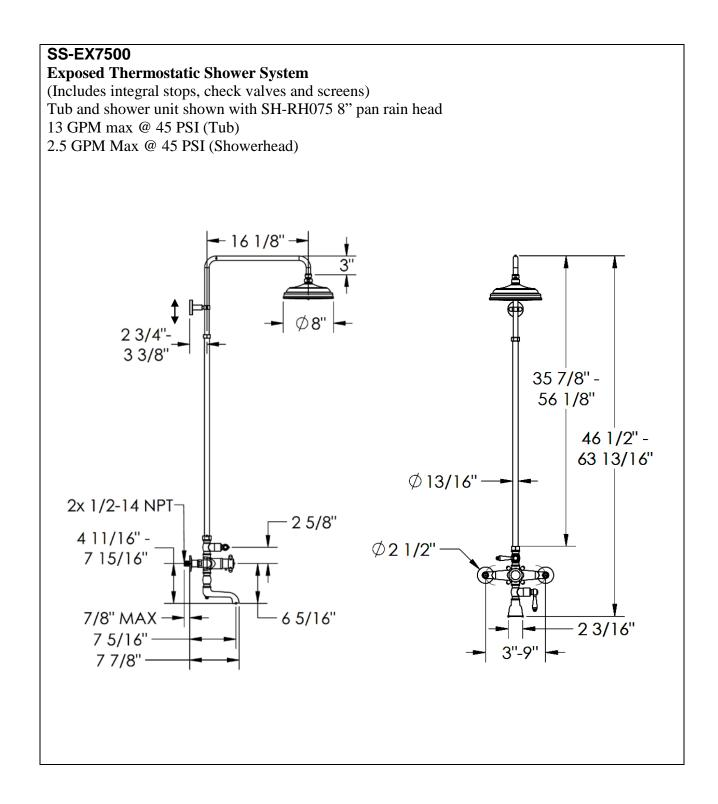
SS-EX7500

Exposed Thermostatic Shower System

(Includes integral stops, check valves and screens) Tub and shower unit shown with SH-RH075 8" pan rain head 13 GPM max @ 45 PSI (Tub) 2.5 GPM Max @ 45 PSI (Showerhead)




WATERMYRK DESIGNS



WATERMYRK DESIGNS

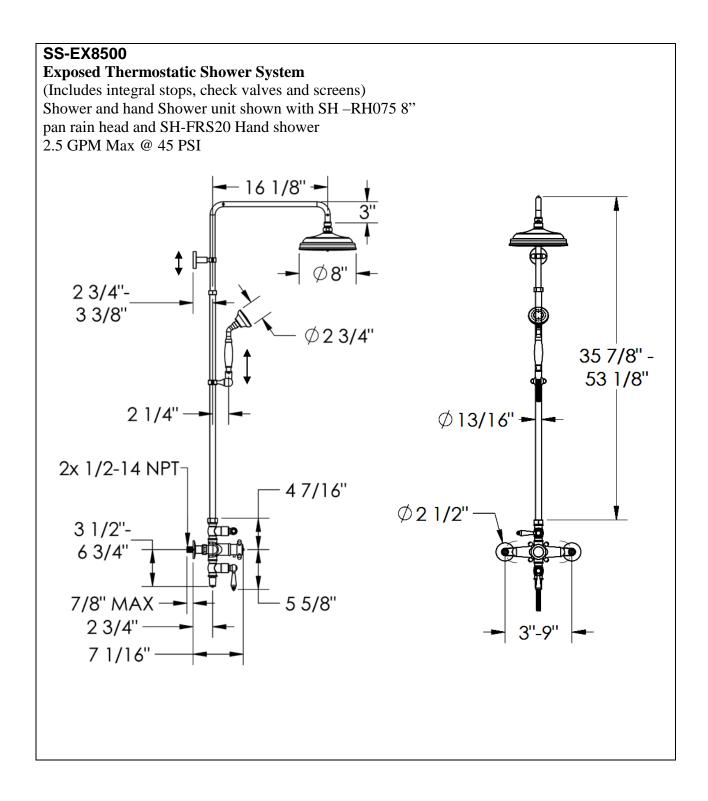
SS-EX8500

Exposed Thermostatic Shower System (Includes integral stops, check valves and screens) Shower and hand Shower unit shown with SH –RH075 8" pan rain head and SH-FRS20 Hand shower 2.5 GPM Max @ 45 PSI




WATERMYRK DESIGNS

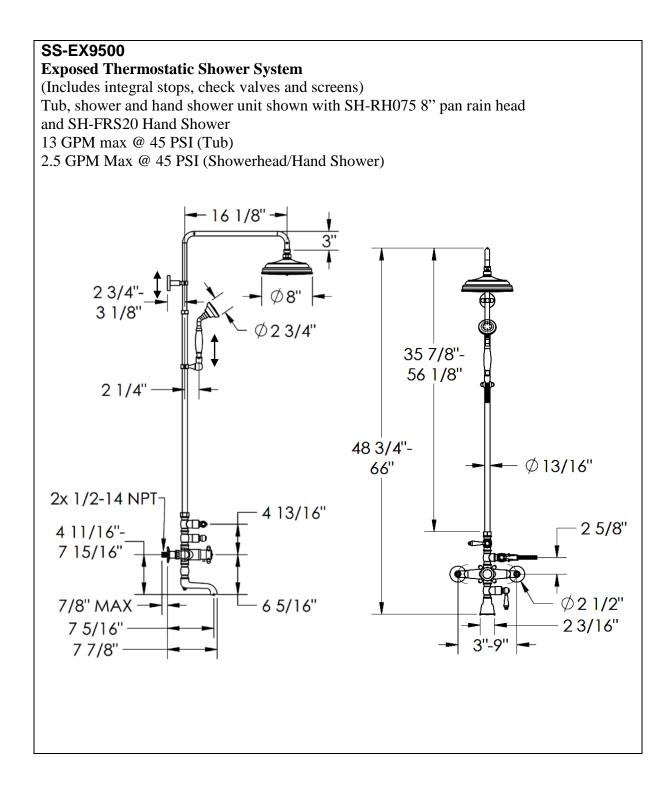
350 Dewitt Ave, Brooklyn NY 11207 USA T 718 257 2800 F 718 257 2144 info@watermark-designs.com



WATERMYRK DESIGNS

350 Dewitt Ave, Brooklyn NY 11207 USA T 718 257 2800 F 718 257 2144 info@watermark-designs.com





WATERMYRK DESIGNS