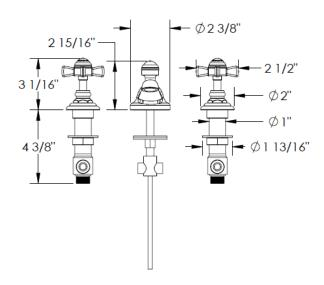
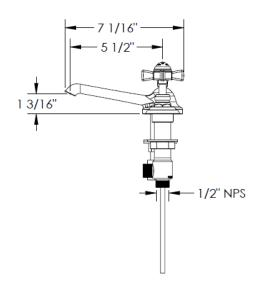
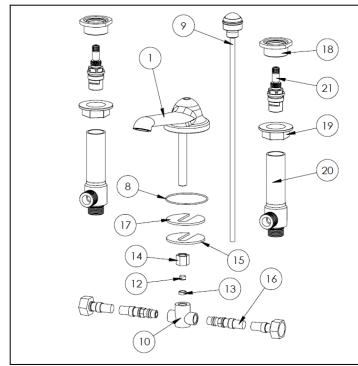
FEATURES

- ¼ turn washerless ceramic disc valve cartridges
- Flexible hose connection for 8" to 16" spread installations
- Flow rate 1.5 gpm (5.7 lpm) maximum flow rate
- Solid brass construction
- Listed by IAPMO, CSA, NSF, and other municipalities



- Warranty:
 - Limited lifetime warranty (residential use)
 - o One year (commercial use)
- Shipping weight (lbs.) 10
- Shipping dimensions (in.): 29x12x4

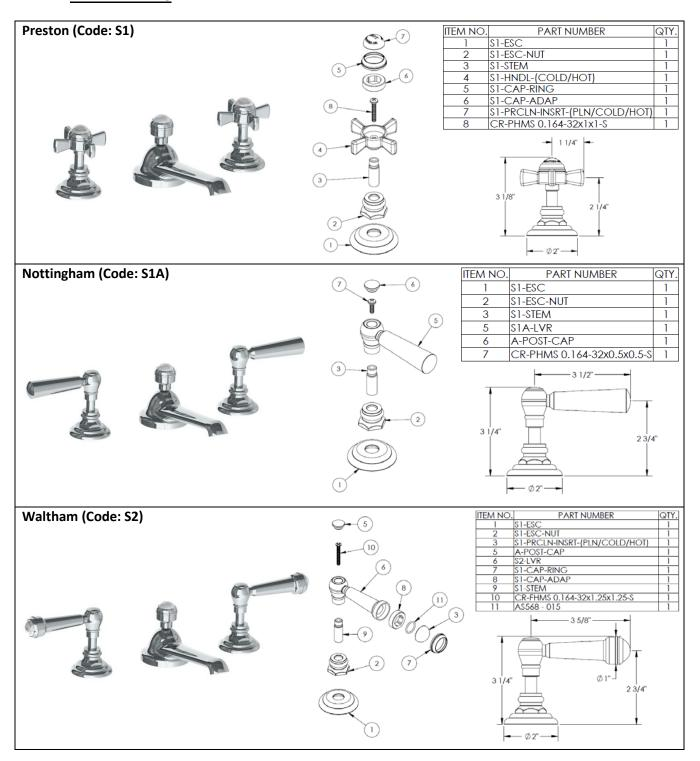


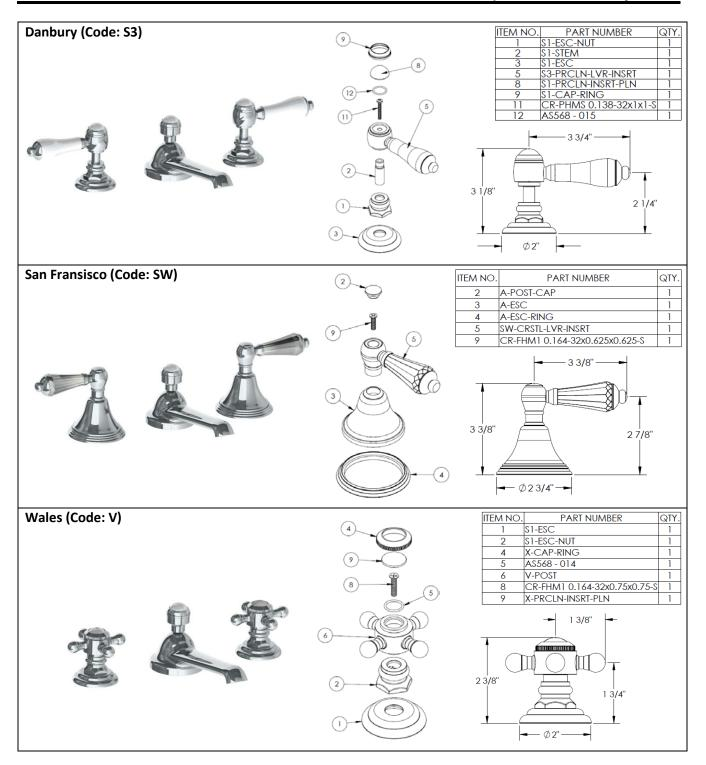


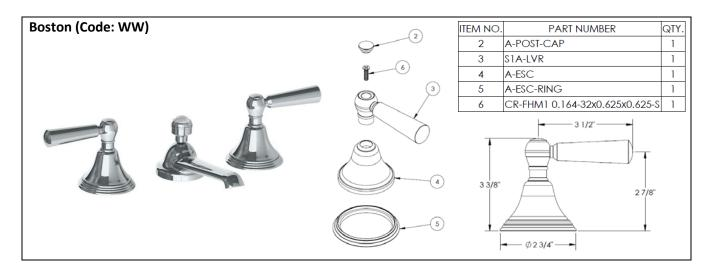
ITEM NO.	PART NUMBER	QTY.
1	321-2-SPT	1
8	AS568 - 34	1
9	501-LIFT-ROD	1
10	321-2-TEE	1
12	MR03 US - 1.5 GPM	1
13	321-2-GSKT	1
14	.4375-18-NUT	1
15	321-2-WSHR	1
16	SPPLY-HOSE-0.5-14- NPS	2
17	321-2-RBBR-WSHR	1
18	L4-TOP-LOCK-NUT	2
19	142-LOCK-NUT	2
20H/20C	SS-502 Valve Body	2
21H/21C	SS-502 Cartridge	2

WATERMYRK

HANDLE TRIMS







IMPORTANT INSTALLATION INFORMATION

- USE TEFLON TAPE OR PIPE SEALANT FOR THREADED CONNECTIONS
- DO NOT USE PLUMBER'S PUTTY ON ANY OF THE BRASS COMPONENTS
 This will cause the finish to tarnish and void the warranty. A non-corrosive Alkoxy Silicone is recommended.
- DURING SWEATING OF LINES DO NOT OVERHEAT CASTING
 Overheating may cause damage to internal mechanism
- COPPER ADAPTORS MAY BE REQUIRED TO COMPLETE YOUR INSTALLATION

For technical support, please call 718-257-2800

Rev. 1/1