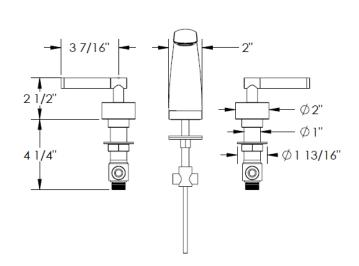
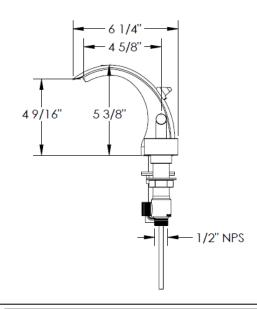
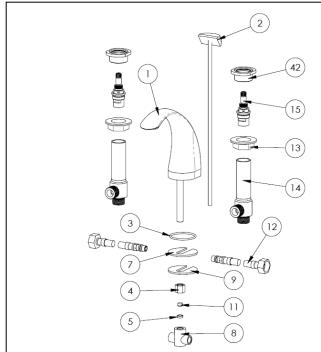
### **FEATURES**

- ¼ turn washerless ceramic disc valve cartridges
- Flexible hose connection for 8" to 16" spread installations
- Flow rate 1.5 gpm (5.7 lpm) maximum flow rate
- Solid brass construction
- Listed by IAPMO, CSA, NSF, and other municipalities

- Warranty:
  - Limited lifetime warranty (residential use)
  - o One year (commercial use)
- Shipping weight (lbs.) 10
- Shipping dimensions (in.): 29x12x4



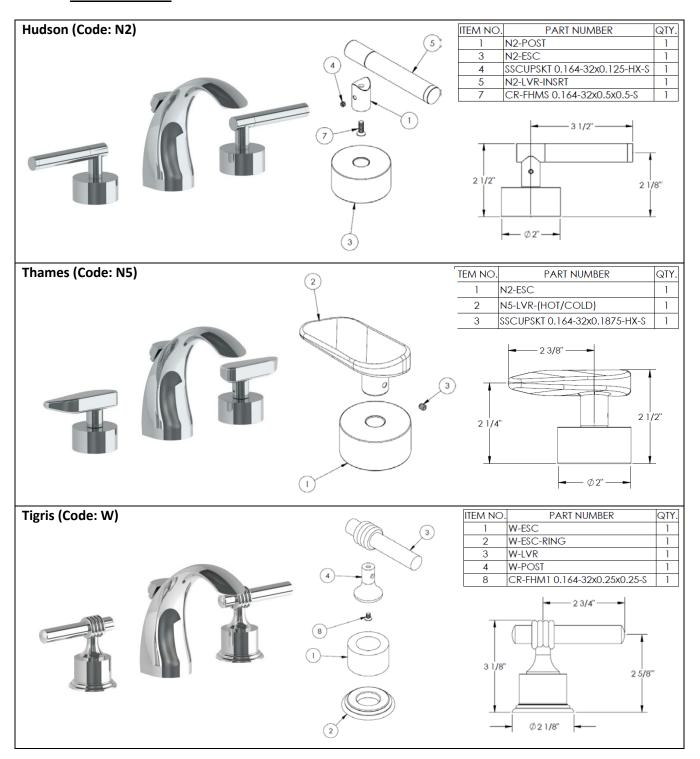


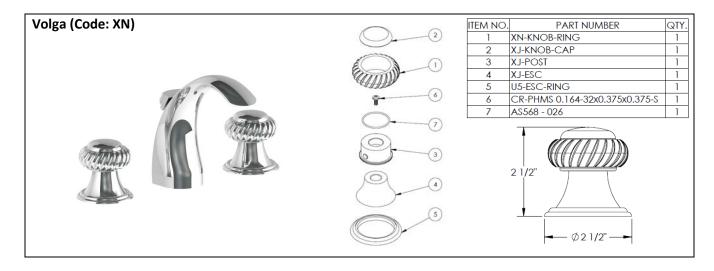


ITEM NO.	PART NUMBER	QTY.
1	319-2-SPT	1
2	319-2-LIFT-KNOB	1
3	AS568 - 130	1
4	.4375-18-NUT	1
5	321-2-GSKT	1
7	321-2-RBBR-WSHR	1
8	321-2-TEE	1
9	321-2-WSHR	1
11	MR03 US - 1.5 GPM	1
12	SPPLY-HOSE-0.5-14-NPS	2
13	142-LOCK-NUT	2
14H/14C	SS-502 Valve Body	2
15H/15C	SS-502 Cartridge	2
42	L4-TOP-LOCK-NUT	2

# WATERMYRK

### **HANDLE TRIMS**





#### **IMPORTANT INSTALLATION INFORMATION**

- USE TEFLON TAPE OR PIPE SEALANT FOR THREADED CONNECTIONS
- DO NOT USE PLUMBER'S PUTTY ON ANY OF THE BRASS COMPONENTS
   This will cause the finish to tarnish and void the warranty. A non-corrosive Alkoxy Silicone is recommended.
- DURING SWEATING OF LINES DO NOT OVERHEAT CASTING
   Overheating may cause damage to internal mechanism
- COPPER ADAPTORS MAY BE REQUIRED TO COMPLETE YOUR INSTALLATION

## For technical support, please call 718-257-2800

Rev. 1/1