MONTROSE I – BUILDERS' CHOICE

60 x 36 x 21 1/2 (1525 x 915 x 545) • Fax on Demand #5038

SOAKER MODEL #4160620 WHIRLPOOL MODEL #4160621 AIR BATH MODEL #4160620A



AQUATIC ADVANTAGE

- National distribution
- 6 manufacturing facilities
- Private fleet

- Centralized customer service
- Field support
- 24-hour fax-on-demand

FEATURES (ALL MODELS)

- Slip-resistant floor
- Pre-leveled base
- Lucite® cast acrylic surface
- Limited 10-year warranty
- UL and IAPMO listed

OPTIONS

- Comfort pillow: Biscuit, Black, White
- 1.5kW inline maintenance heater (whirlpool only)
- Grab bar(s): Chrome, Oil Rubbed Bronze, Polished Brass, Brushed Nickel, Color matched (Biscuit, White, Acrylic)
- Cable drive waste & overflow: Chrome, Oil Rubbed Bronze, Polished Brass, Brushed Nickel, Color Matched (Biscuit, Bone, White)
- Lift & turn waste & overflow: Chrome, Oil Rubbed Bronze, Polished Brass, Brushed Nickel
- Tile flange
- Acrylic skirt

COLOR & TRIM OPTIONS

Stock

Almond (C)

Bone (C) Biscuit (C)

White (C)

C = Color Matched Trim

AVAILABLE SYSTEMS

WHIRLPOOL

- 8 whirlpool hydrotherapy jets including:
 - High-flow directional jets
 - Low-profile spinning micro-jets
 - .75 hp pump
 - Pneumatic on/off control
 - Advanced safety suction system
 - Factory run-tested

AIR BATH

- Perimeter air channel lined with antimicrobial coating
- Single-speed heated-air blower with automated purge-and-dry cycle
- Pneumatic on/off control
- Factory run-tested





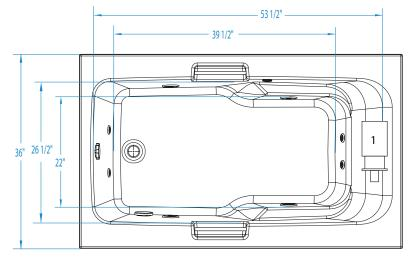


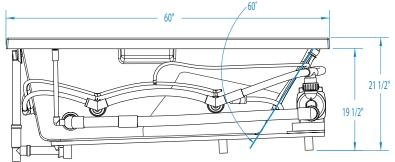
Builders' Choice Series • Fax on Demand #5038

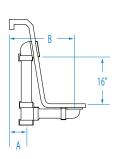
MONTROSE I

 $60\times36\times21~\%~$ (1525 $\times\,915\times545)$ inches (mm)









FEATURES lbs (kg) Dimensional Tolerance ± 3/8". Dimensions needed for site preparation should be measured from the unit. Aquatic assumes no responsibility for preparatory work.

Type and Model #	Material	Jets	Pump	Air System	Heater	Controls	Drain	Pkg. Wt.
Soaker #4160620	Acrylic	0	-	-	_	-	Universal	110 (50)
Whirlpool #4160621	Acrylic	8	0.75 HP	-	1.5kW inline (optional)	Pneumatic	Universal	160 (73)
Air Bath #4160620A	Acrylic	0	_	Channel	Inline	Pneumatic	Universal	140 (60)

DIMENSIONS inches (mm)

Width	Depth	Height	Skirt
Overall / Net	Overall / Net	Overall / Net	Height
60 (1525)	36 (915)	21 ½ (545)/ 19 ½ (495)	-

PLUMBING DIMENSIONS inches (mm)

Α	В	Drain to Overflow	Drain Diameter / Clearance
2 % (75)	9 3/4 (250)	16 (405)	2 (50) / 1 3/4 (45)

NOTES:

1) Where applicable, utilize cut-out templates packed with unit for deck cutouts.

2) 16 x 16 (405 x 405) minimum access required at pump/blower location(s).

SUMP DATA inches (mm)

Capacity to	Capacity to Min. Operating Overflow Capacity		centerline	DEPTH @ centerline		
gal (ltr) gal (ltr)		Top Bottom		Тор	Bottom	
66 (250)	47 (178)	53 ½ (1360)	39 ½ (1005)	26 ½ (675)	22 (560)	

ELECTRICAL DATA

Component	Specification	Requirement
Pump	.75 HP; 5 AMP; 120 V	15 AMP; 120V, separate circuit; Class A GFCI
Optional Heater (whirlpool model)	1.5KW; 12 AMP; 120 V	15 AMP; 120V, separate circuit; Class A GFCI
Heated Blower	5 AMP; 120 V	15 AMP; 120V, separate circuit; Class A GFCI

Each air bath is equipped with an air heating system to raise the temperature of the air entering the bath. This air temperature will be lower than the bathing temperature of the water, but will help reduce rapid decrease in water temperature. In addition, the air coming from the air jets will feel cool against the skin. This system does not heat the water.