# DOSSI 32 - BUILDERS' CHOICE

60 x 33 ¼ x 20 ¼ (1525 x 845 x 515) • Fax on Demand #5122

SOAKER MODEL #7460620 WHIRLPOOL MODEL #7460621 AIR BATH MODEL #7460620A



## AQUATIC ADVANTAGE

- National distribution
- 6 manufacturing facilities
- Private fleet
- Centralized customer service
- Field support
- 24-hour fax-on-demand

## FEATURES (ALL MODELS)

- Integral skirt
- Integral tile flange
- Slip-resistant floor
- Pre-leveled base
- Lucite® cast acrylic surface
- Limited 10- year warranty
- UL and IAPMO listed

## **OPTIONS**

- Comfort pillow: Biscuit, Black, White
- 1.5kW inline maintenance heater (whirlpool only)
- Bolt-on grab bar(s):
  Chrome, Oil-Rubbed Bronze,
  Polished Brass, Brushed Nickel,
  Color Matched (Biscuit, White)
- Cable drive waste & overflow: Chrome, Oil Rubbed Bronze, Polished Brass, Brushed Nickel, Color Matched (Biscuit, Bone, White)
- Lift & turn waste & overflow: Chrome, Oil Rubbed Bronze, Polished Brass, Brushed Nickel
- Optional pump/blower location

#### COLOR & TRIM OPTIONS

Stock

Almond (C) Bone (C) Biscuit (C)

White (C)

C = Color Matched Trim

### AVAILABLE SYSTEMS

#### WHIRLPOOL

- 8 whirlpool hydrotherapy jets including:
  - High-flow directional jets
  - Low-profile spinning micro-jets
  - .75 hp pump
  - Pneumatic on/off control
  - Advanced safety suction system
  - Factory run-tested

#### AIR BATH

- Perimeter air channel lined with antimicrobial coating
- Single-speed heated-air blower with automated purge-and-dry cycle
- Pneumatic on/off control
- Factory run-tested





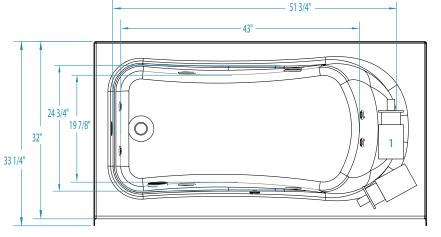
### TECHNICAL SPECIFICATIONS

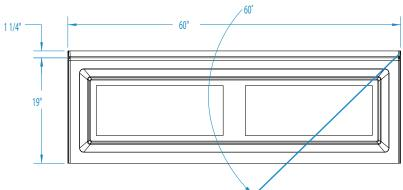
Builders' Choice Series • Fax on Demand #5122

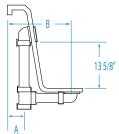
# DOSSI 32

60 x 33 ¼ x 20 ¼ (1525 x 845 x 515) inches (mm)









FEATURES Ibs (kg) Dimensional Tolerance ± 3/8". Dimensions needed for site preparation should be measured from the unit. Aquatic assumes no responsibility for preparatory work.

Type and Model #	Material	Jets	Pump	Air System	Heater	Controls	Drain	Pkg. Wt.
Soaker #7460620	Acrylic	0	_	_	_	-	LH or RH	112 (51)
Whirlpool #7460621	Acrylic	8	0.75 HP	_	1.5kW inline (optional)	Pneumatic	LH or RH	162 (73)
Air Bath #7460620A	Acrylic	0	_	Channel	Inline	Pneumatic	LH or RH	142 (64)

#### DIMENSIONS inches (mm)

<b>Width</b>	<b>Depth</b>	<b>Height</b>	Skirt
Overall / Net	Overall / Net	Overall / Net	Height
60 (1525)	33 ¼ (845) / 32 (815)	20 ¼ (515) / 19 (485)	

#### SUMP DATA inches (mm)

Capacity to Overflow	Min. Operating Capacity	WIDTH @	centerline	DEPTH @	DEPTH @ centerline	
gal (ltr)	gal (ltr)	Тор	Bottom	Тор	Bottom	
53 (201)	53 (201)	51 <b>¾</b> (1315)	43 (1090)	24 <b>¾</b> (630)	19 <b>%</b> (505)	

#### PLUMBING DIMENSIONS inches (mm)

А	В	Drain to Overflow	Drain Diameter / Clearance	
2 1⁄4 (55)	9 ¾ (240)	13 <b>%</b> (345)	2 (50) / 1 1/4 (30)	

NOTES:

1) Where applicable, utilize cut-out templates packed with unit for deck cutouts.

2) 16 x 16 (405 x 405) minimum access required at pump/blower location(s).

#### ELECTRICAL DATA

Component	Specification	Requirement
Pump	.75 HP; 5 AMP; 120 V	15 AMP; 120V, separate circuit; Class A GFCI
Optional Heater (whirlpool model)	1.5KW; 12 AMP; 120 V	1.5 AMP; 120V, separate circuit; Class A GFCI
Heated Blower	5 AMP; 120 V	15 AMP; 120V, separate circuit; Class A GFCI

Each air bath is equipped with an air heating system to raise the temperature of the air entering the bath. This air temperature will be lower than the bathing temperature of the water, but will help reduce rapid decrease in water temperature. In addition, the air coming from the air jets will feel cool against the skin. This system does not heat the water.

