# DOSSI 30 Q - BUILDERS' CHOICE

60 x 31 1/4 x 24 1/8 (1525 x 795 x 610) • Fax on Demand #1233

SOAKER MODEL #7160620Q
WHIRLPOOL MODEL #7160621Q



### AQUATIC ADVANTAGE

- National distribution
- 6 manufacturing facilities
- Private fleet

- Centralized customer service
- Field support
- 24-hour fax-on-demand

### FEATURES (ALL MODELS)

- Extended skirt (AFR)
- Integral double tile flange
- Slip-resistant floor
- Pre-leveled base
- Lucite® cast acrylic surface
- Limited 10- year warranty
- UL and IAPMO listed

## **OPTIONS**

- Comfort pillow:
   Biscuit, Black, White
- 1.5kW inline maintenance heater (whirlpool only)
- Bolt-on grab bar(s):
   Chrome, Oil-Rubbed Bronze,
   Polished Brass, Brushed Nickel,
   Color Matched (Biscuit, White)
- Cable drive waste & overflow: Chrome, Oil Rubbed Bronze, Polished Brass, Brushed Nickel, Color Matched (Biscuit, Bone, White)
- Lift & turn waste & overflow:
   Chrome, Oil Rubbed Bronze,
   Polished Brass, Brushed Nickel
- Optional pump location
- Cut skirt (19")

#### COLOR & TRIM OPTIONS

#### Stock

Almond (C) Bone (C)

Biscuit (C)

White (C)

C = Color Matched Trim

## **AVAILABLE SYSTEM**

#### WHIRLPOOL

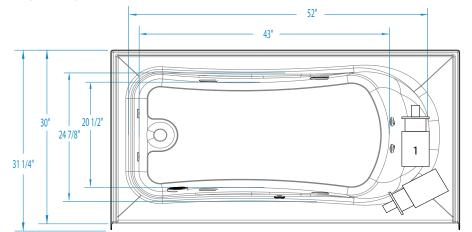
- 8 whirlpool hydrotherapy jets including:
  - High-flow directional jets
  - Low-profile spinning micro-jets
  - .75 hp pump
  - Pneumatic on/off control
  - Advanced safety suction system
  - Factory run-tested







Builders' Choice Series • Fax on Demand #1233

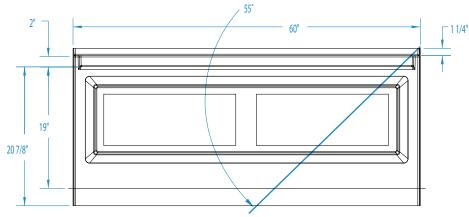


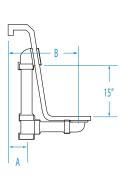
## DOSSI 30 Q

60  $\times$  31  $1/\!\!4$   $\times$  24  $1/\!\!8$  (1525  $\times$  795  $\times$  610) inches (mm)



AFR allows for above the floor installation of waste, overflow and drainage. This unit is standard as AFR. Optional cut skirt available.





FEATURES lbs (kg) Dimensional Tolerance ± 3/8". Dimensions needed for site preparation should be measured from the unit. Aquatic assumes no responsibility for preparatory work.

Type and Model #	Material	Jets	Pump	Air System	Heater	Controls	Drain	Pkg. Wt.
Soaker #7160620Q	Acrylic	0	-	_	-	=	LH or RH	115 (52)
Whirlpool #7160621Q	Acrylic	8	0.75 HP	_	1.5kW inline (optional)	Pneumatic	LH or RH	165 (75)

#### **DIMENSIONS** inches (mm)

Width	<b>Depth</b>	Height	Skirt
Overall / Net	Overall / Net	Overall / Net	Height
60 (1525)	31 ¼ (795) / 30 (760)	24 ½ (615) / 22 ½ (580)	20 <b>%</b> (530)

#### SUMP DATA inches (mm)

Capacity to Min. Operating Overflow Capacity  gal (ltr) gal (ltr)		WIDTH @	centerline	DEPTH @ centerline		
		Тор	Bottom	Тор	Bottom	
55 (210)	32 <b>%</b> (120)	52 (1320)	43 (1090)	24 <b>%</b> (635)	20 ½ (520)	

#### PLUMBING DIMENSIONS inches (mm)

А	В	Drain to Overflow	Drain Diameter / Clearance	
2 (50)	9 % (240)	15 (380)	2 (50) / 3 1/4 (80)	

#### NOTES:

1) Where applicable, utilize cut-out templates packed with unit for deck cutouts.

2)  $16 \times 16 (405 \times 405)$  minimum access required at pump/blower location(s).

#### ELECTRICAL DATA

Component	Specification	Requirement
Pump	.75 HP; 5 AMP; 120 V	15 AMP; 120V, separate circuit; Class A GFCI
Optional Heater (whirlpool model)	1.5KW; 12 AMP; 120 V	15 AMP; 120V, separate circuit; Class A GFCI