BELMONT I - BUILDERS' CHOICE

 $59 \frac{1}{8} \times 40 \frac{3}{16} \times 23 \frac{7}{8} (1500 \times 1020 \times 605) \bullet \text{ Fax on Demand } #5040$

SOAKER MODEL #3960620 WHIRLPOOL MODEL #3960621 AIR BATH MODEL #3960620A



FEATURES (ALL MODELS)

- Slip-resistant floor
- Pre-leveled base
- Lucite® cast acrylic surface
- Limited 10- year warranty
- UL and IAPMO listed

OPTIONS

- Comfort pillow:
 Biscuit, Black, White
- 1.5kW inline maintenance heater (whirlpool only)
- Cable drive waste & overflow:
 Chrome, Oil Rubbed Bronze,
 Polished Brass, Brushed Nickel,
 Color Matched (Biscuit, Bone, White)
- Lift & turn waste & overflow:
 Chrome, Oil Rubbed Bronze,
 Polished Brass, Brushed Nickel

AQUATIC ADVANTAGE

- National distribution
- 6 manufacturing facilities
- Private fleet

- Centralized customer service
- Field support
- 24-hour fax-on-demand

COLOR & TRIM OPTIONS

Stock

Almond (C) Bone (C)

Biscuit (C)

White (C)

C = Color Matched Trim

AVAILABLE SYSTEMS

WHIRLPOOL

- 8 whirlpool hydrotherapy jets including:
 - High-flow directional jets
 - Low-profile spinning micro-jets
 - .75 hp pump
 - Pneumatic on/off control
 - Advanced safety suction system
 - Factory run-tested

AIR BATH

- Perimeter air channel lined with antimicrobial coating
- Single-speed heated-air blower with automated purge-and-dry cycle
- Pneumatic on/off control
- Factory run-tested





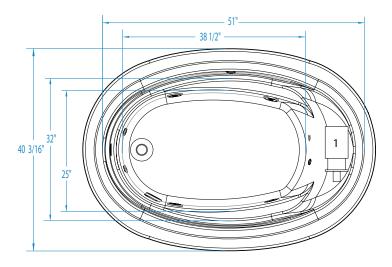


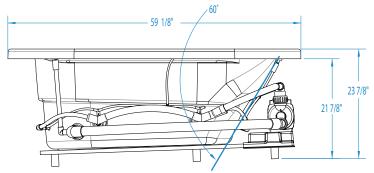
Builders' Choice Series • Fax on Demand #5040

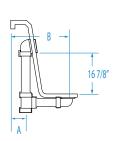
BELMONT I

59 $1/8 \times 40$ $3/16 \times 23$ 7/8 (1500 \times 1020 \times 605) inches (mm)









FEATURES Ibs (kg)

Dimensional Tolerance ± 3/8". Dimensions needed for site preparation should be measured from the unit. Aquatic assumes no responsibility for preparatory work.

Type and Model #	Material	Jets	Pump	Air System	Heater	Controls	Drain	Pkg. Wt.
Soaker #3960620	Acrylic	0	-	-	_	-	Universal	104 (47)
Whirlpool #3960621	Acrylic	8	0.75 HP	-	1.5kW inline (optional)	Pneumatic	Universal	154 (70)
Air Bath #3960620A	Acrylic	0	-	Channel	Inline	Pneumatic	Universal	134 (60)

DIMENSIONS inches (mm)

Width	Depth	Height	Skirt
Overall / Net	Overall / Net	Overall / Net	Height
59 1/8 (1500)	40 3/16 (1020)	23 % (605)/ 21 % (555)	

PLUMBING DIMENSIONS inches (mm)

Α	В	Drain to Overflow	Drain Diameter / Clearance	
2 (50)	10 % (270)	16 % (430)	2 (50) / 1 % (50)	

NOTES:

1) Where applicable, utilize cut-out templates packed with unit for deck cutouts.

2) 16 x 16 (405 x 405) minimum access required at pump/blower location(s).

SUMP DATA inches (mm)

Capacity to	Capacity to Min. Operating Overflow Capacity		centerline	DEPTH @ centerline	
gal (ltr)	Capacity — gal (ltr)	Тор	Bottom	Тор	Bottom
57 (216)	44 (167)	51 (1295)	38 ½ (980)	32 (812)	25 (635)

ELECTRICAL DATA

Component	Specification	Requirement		
Pump	.75 HP; 5 AMP; 120 V	15 AMP; 120V, separate circuit; Class A GFCI		
Optional Heater (whirlpool model)	1.5KW; 12 AMP; 120 V	15 AMP; 120V, separate circuit; Class A GFCI		
Heated Blower	5 AMP; 120 V	15 AMP; 120V, separate circuit; Class A GFCI		

Each air bath is equipped with an air heating system to raise the temperature of the air entering the bath. This air temperature will be lower than the bathing temperature of the water, but will help reduce rapid decrease in water temperature. In addition, the air coming from the air jets will feel cool against the skin. This system does not heat the water.