
# ASCOT I – BUILDERS' CHOICE

 $60 \times 34 \times 21 \frac{1}{2} (1525 \times 865 \times 545) \bullet \text{ Fax on Demand } #5033$ 

SOAKER MODEL #4360530
WHIRLPOOL MODEL #4360531



## AQUATIC ADVANTAGE

- National distribution
- 6 manufacturing facilities
- Private fleet

- Centralized customer service
- Field support
- 24-hour fax-on-demand

## FEATURES (ALL MODELS)

- Slip-resistant floor
- Pre-leveled base
- Lucite® cast acrylic surface
- Limited 10-year warranty
- UL and IAPMO listed

## **OPTIONS**

- Comfort pillow:
   Biscuit, Black, White
- 1.5kW inline maintenance heater (whirlpool only)
- Bolt-on grab bar(s):
   Chrome, Oil-Rubbed Bronze,
   Polished Brass, Brushed Nickel,
   Color Matched (Biscuit, White)
- Cable drive waste & overflow: Chrome, Oil Rubbed Bronze, Polished Brass, Brushed Nickel, Color Matched (Biscuit, Bone, White)
- Lift & turn waste & overflow:
   Chrome, Oil Rubbed Bronze,
   Polished Brass, Brushed Nickel
- Tile flange
- Optional pump location
- Acrylic skirt

#### COLOR & TRIM OPTIONS

#### Stock

Almond (C) Bone (C)

Biscuit (C)

White (C)

C = Color Matched Trim

## **AVAILABLE SYSTEM**

#### WHIRLPOOL

- 7 whirlpool hydrotherapy jets including:
  - High-flow directional jets
  - Low-profile spinning micro-jets
  - .75 hp pump
  - Pneumatic on/off control
  - Advanced safety suction system
  - Factory run-tested





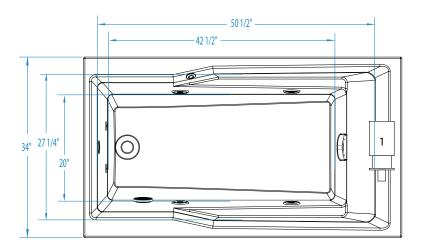


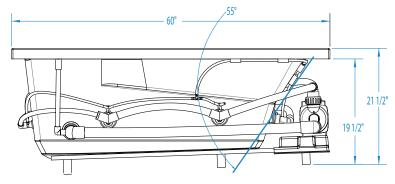
Builders' Choice Series • Fax on Demand #5033

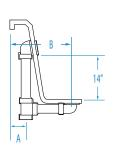
## ASCOT

 $60\times34\times21~\%~(1525\times865\times545)$  inches (mm)









FEATURES lbs (kg) Dimensional Tolerance ± 3/8". Dimensions needed for site preparation should be measured from the unit. Aquatic assumes no responsibility for preparatory work.

Type and Model #	Material	Jets	Pump	Air System	Heater	Controls	Drain	Pkg. Wt.
Soaker #4360530	Acrylic	0	_	-	-	_	Universal	110 (50)
Whirlpool #4360531	Acrylic	7	0.75 HP	-	1.5kW inline (optional)	Pneumatic	Universal	160 (73)

### DIMENSIONS inches (mm)

Width	<b>Depth</b>	<b>Height</b>	Skirt
Overall / Net	Overall / Net	Overall / Net	Height
60 (1525)	34 (865)	21 ½ (545)	-

## SUMP DATA inches (mm)

Capacity to Min. Operating Overflow Capacity		WIDTH @ centerline		DEPTH @ centerline	
gal (ltr)			Bottom	Тор	Bottom
57 (216)	44 (167)	50 ½ (1285)	42 <b>½</b> (1080)	27 1/4 (695)	20 (510)

### PLUMBING DIMENSIONS inches (mm)

Α	В	Drain to Overflow	Drain Diameter / Clearance	
2 (50)	7 <b>¾</b> (195)	14 (355)	2 (50) / 1 1/4 (30)	

#### NOTES:

1) Where applicable, utilize cut-out templates packed with unit for deck cutouts.

2)  $16 \times 16 (405 \times 405)$  minimum access required at pump/blower location(s).

#### ELECTRICAL DATA

Component	Specification	Requirement
Pump	.75 HP; 5 AMP; 120 V	15 AMP; 120V, separate circuit; Class A GFCI
Optional Heater (whirlpool model)	1.5KW; 12 AMP; 120 V	15 AMP; 120V, separate circuit; Class A GFCI