$71 \% \times 39 \% \times 27 (1820 \times 1005 \times 685)$ • Fax on Demand #1190

SOAKER MODEL #AI11AIR7240PTO AIR BATH MODEL #AI11AIR7240P



Note: This model requires a remote blower location. Please refer to the owners manual for detailed installation instructions.

FEATURES (ALL MODELS)

- Freestanding bath
- Deep bathing well
- Slip-resistant floor
- Lucite® cast acrylic surface
- Design styles from transitional to modern
- Limited lifetime warranty
- UL and IAPMO listed

OPTIONS

- Comfort pillow: Biscuit, Black, White
- Freestanding waste & overflow: Chrome, Oil Rubbed Bronze, Polished Brass, Brushed Nickel, White

AQUATIC ADVANTAGE

- National distribution
- 6 manufacturing facilities
- Private fleet

- Centralized customer service
- Field support
- 24-hour fax-on-demand

COLOR & TRIM OPTIONS

Stock	Premium
Almond Bone Biscuit White	Black Cashmere Mexican Sand Red Sandbar Sterling Silver

Note: The interior of bathing well and outside of bathing well can each be specified in a different color.

AVAILABLE SYSTEM

AIR BATH

- Perimeter air channel lined with antimicrobial coating
- Variable-speed, heated-air blower and automated purge-and-dry cycle and water sensors
- Electronic control with wave and pulse features
- Factory run-tested









TECHNICAL SPECIFICATIONS

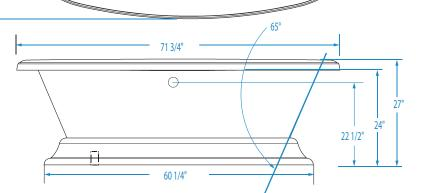
Serenity Series • Fax on Demand #1190

SERENITY 11

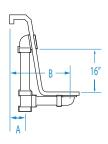
71 $^{3}\!\!/_{x} \times 39$ $^{5}\!\!/_{x} \times 27$ (1820 x 1005 x 685) inches (mm)







61 1/4"



FEATURES lbs (kg) Dimensional Tolerance ± 3/8". Dimensions needed for site preparation should be measured from the unit. Aquatic assumes no responsibility for preparatory work.

Type and Model #	Material	System	Powered By	Heater	Controls	Drain	Pkg. Wt.
Soaker #AI11AIR7240PTO	Acrylic	-	-	-	-	Center Front	519 (235)
Air Bath #All 1 AIR7240P	Acrylic	Air channel	Variable speed blower	Inline	Electronic	Center Front	549 (249)

DIMENSIONS inches (mm)

39 5/8"

23 3/

Width	Depth	Height	Skirt
Overall / Net	Overall / Net	Overall / Net	Height
71 ¾ (1820)	39 % (1005)	27 (685)	

PLUMBING DIMENSIONS inches (mm)

А	В	Drain Diameter / Clearance
4 ¾ (120)	12 % (310)	2 (50) / 4 % (115)

NOTES

1) Where applicable, utilize cut-out templates packed with unit for deck cutouts.

2) $16 \times 16 (405 \times 405)$ minimum access required at pump/blower location(s).

SUMP DATA inches (mm)

Capacity to	Min. Operating Capacity	WIDTH @ centerline		DEPTH @	DEPTH @ centerline	
gal (ltr)	Capacity - gal (ltr)	Тор	Bottom	Тор	Bottom	
78 (295)	_	61 ¼ (1555)	45 (1145)	30 (760)	23 ¾ (605)	

ELECTRICAL DATA

Component	Specification	ification Requirement	
Heated Blower (Air Bath)	10.5 AMP; 120V	15 AMP; 120V, separate circuit; Class A GFCI	

Each Serenity air bath is equipped with an air heating system to raise the temperature of the air entering the bath. This air temperature will be lower than the bathing temperature of the water, but will help reduce rapid decrease in water temperature. In addition, the air coming from the air jets will feel cool against the skin. This system does not heat the water.

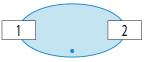


PUMP/BLOWER LOCATIONS

Air Bath • HotSoak • DriftBath

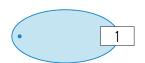
AIR BATH

Center Drain Models





End Drain Models





HOTSOAK

Center Drain Models





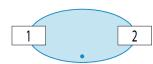
End Drain Models





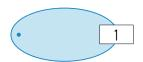
DRIFTBATH

Center Drain Models





End Drain Models





Center Drain Models

