

# **SPECIFICATIONS**

# TOPANGA™ 3 ½" SHOWERHEAD

#### Model

D460042

## Description

- Pressure Manifold<sup>™</sup> & Air Injection Technology
- Brass ball joint with polymer shell
- Optimizes water intensity even at low pressures
- Maximum flow rate 1.75 gpm @ 80 psi
- With 40 easy clean jets
- Uses 30% less water than a standard showerhead flowing at 2.5 gpm

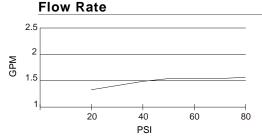
### **Standards**



- UPC/cUPC
- Energy policy act of 1992

#### Warranty

Danze products are covered by a manufacturer's limited "lifetime" warranty for manufacturing defects.

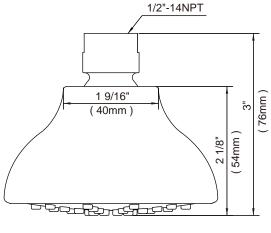


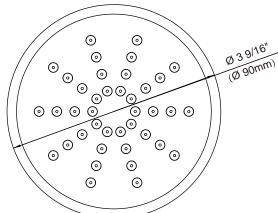




#### **Finishes Available**

- Chrome
- Other: Refer to Price List for additional finish





Submittal Information:	
Job Name:	Location:
Contractor:	Contact #: