66 x 36 x 23 3/4 (1675 x 915 x 605) • Fax on Demand #1308

WHIRLPOOL LEFT DRAIN MODEL #AI6636ISL
WHIRLPOOL RIGHT DRAIN MODEL #AI6636ISR
AIR-WHIRLPOOL LEFT DRAIN MODEL #AI31LUX6636ISL
AIR-WHIRLPOOL RIGHT DRAIN MODEL #AI31LUX6636ISR



# AQUATIC ADVANTAGE

- National distribution
- 6 manufacturing facilities
- Private fleet

- Centralized customer service
- Field support
- 24-hour fax-on-demand

## **FEATURES**

- Deep, contoured bathing well
- Slip-resistant floor
- Quiet pad anti-vibration pump mount
- Heat-bent rigid PVC piping
- Lucite® cast acrylic surface
- Factory run-tested
- Limited lifetime warranty
- UL and IAPMO listed

## **OPTIONS**

- Chromatherapy LED lighting
- 1.5kW inline maintenance heater (option for whirlpool; standard for air-whirlpool)
- Comfort pillow: Biscuit, Black, White
- Bolt-on grab bar(s):
   Chrome, Oil-Rubbed Bronze,
   Polished Brass, Brushed Nickel,
   Color Matched (Biscuit, White)
- Cable drive waste & overflow:
   Chrome, Oil Rubbed Bronze,
   Polished Brass, Brushed Nickel, Color
   Matched (Biscuit, Bone, White)
- Optional pump location (whirlpool only)
- Metallic Finish (Whirlpool only): (Jets and suction fittings) Chrome, Polished Brass, Brushed Nickel

# **AVAILABLE SYSTEMS**

### WHIRLPOOL

- 7 whirlpool hydrotherapy jets including:
  - 3-jet back, shoulder and neck massage system
  - Dual-port high-flow spinning jets
  - High-flow directional jets
- 1.75 HP run-dry safe pump
- Electronic on/off control

### AIR-WHIRLPOOL COMBINATION

- Whirlpool system plus:
  - Perimeter air channel lined with antimicrobial coating
  - Variable-speed, heated-air blower with automated purge-and-dry cycle
  - Electronic control with wave and pulse features
  - 1.5kW inline maintenance heater





### **COLOR & TRIM OPTIONS**

Stock	Premium
Almond (C, M) Bone (C, M) Biscuit (C, M) White (C, M)	Black (C, M) Cashmere (M) Mexican Sand (M) Red (M) Sandbar (M) Sterling Silver (C, M)

C = Color Matched Trim

M = Metallic Trim (Brushed Nickel, Chrome, Polished Brass)



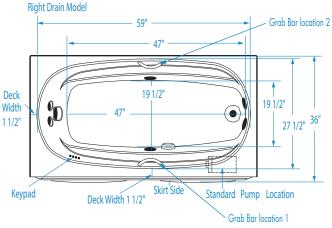


Estate Series • Fax on Demand #1308

# SANTA CRUZ

66 x 36 x 23 3/4 (1675 x 915 x 605)

inches (mm)



Reypad

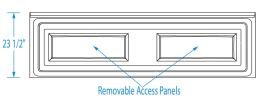
Back Angle 70°

CUL US

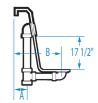
CESPME

34 1/4"

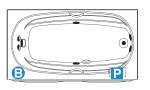
Pump Location Skirt Side Deck Width 1 1/2"



Note: Requires a mortar base. ABS Support Base not included.



Left Drain Model



Note: For Air-whirlpool, no alternate pump/blower location available.

Note: Grab Bar option comes with two grab bars.

FEATURES lbs (kg) Dimensional Tolerance ± 3/8". Dimensions needed for site preparation should be measured from the unit. Aquatic assumes no responsibility for preparatory work.

Type and Model #	Material	Jets	Pump	Air System	Blower	Heater	Controls	Drain	Pkg. Wt.
Whirlpool #Al6636ISL/R	Acrylic	7	1.75 HP	_	_	1.5 kw Inline (optional)	Electronic	LH or RH	153 (69)
Air-Whirlpool #AI31LUX6636ISL/R	Acrylic	7	1.75 HP	Channel	Variable speed	1.5 kw Inline	Electronic	LH or RH	292 (132)

### DIMENSIONS inches (mm)

Width	<b>Depth</b>	<b>Height</b>	Skirt
Overall / Net	Overall / Net	Overall / Net	Height
66 (1675)	36 (915)	23 3/4 (605)	

## ${\color{red} {\sf SUMP}} \ \ {\color{blue} {\sf DATA}} \ \ {\color{blue} {\sf inches}} \ ({\color{blue} {\sf mm}})$

Capacity to Overflow	Min. Operating	WIDTH @ centerline		DEPTH @	centerline
Overflow Capacity gal (ltr) gal (ltr)	Тор	Bottom	Тор	Bottom	
85 (322)	66 (250)	59 (1500)	47 (1195)	27 ½ (700)	19 1/2 (495)

### PLUMBING DIMENSIONS inches (mm)

Α	В	Drain Diameter / Clearance
1 <b>¾</b> (45)	10 3/4 (275)	

### VIOTES

Where applicable, utilize cut-out templates packed with unit for deck cutouts.

2)  $16 \times 16$  ( $405 \times 405$ ) minimum access required at pump/blower location(s).

3) If a (3T) tiling flange is selected, then the keypad is located opposite of the flange.

### **ELECTRICAL DATA**

Component	Specification	Requirement		
Pump	1.75 HP; 12 AMP; 120V	15 AMP; 120V, separate circuit; Class A GFCI		
Optional Heater	1.5 kW; 12 AMP; 120V	15 AMP; 120V, separate circuit; Class A GFCI		
Blower	1.0 HP; 9.5 AMP; 120V	15 AMP; 120V, separate circuit; Class A GFCI		

### NOTE

1) This whirlpool must be hard wired to the breaker box. Three outlets will be supplied on the air-whirlpool.