72 x 42 x 23 1/4 (1830 x 1070 x 590) • Fax on Demand #1282

WHIRLPOOL MODEL #AI7242R
AIR-WHIRLPOOL MODEL #AI26LUX7242



AQUATIC ADVANTAGE

- National distribution
- 6 manufacturing facilities
- Private fleet

- Centralized customer service
- Field support
- 24-hour fax-on-demand

FEATURES

- Deep, contoured bathing well
- Slip-resistant floor
- Pre-leveled ABS support base (except skirted units)
- Quiet pad anti-vibration pump mount
- Heat-bent rigid PVC piping
- Lucite® cast acrylic surface
- Factory run-tested
- Limited lifetime warranty
- UL and IAPMO listed

OPTIONS

- Chromatherapy LED lighting
- 1.5kW inline maintenance heater (option for whirlpool; standard for air-whirlpool)
- Comfort pillow: Biscuit, Black, White
- Grab bar(s): Chrome, Oil Rubbed Bronze, Polished Brass, Brushed Nickel, Color matched (Biscuit, White, Clear)
- Cable drive waste & overflow: Chrome, Oil Rubbed Bronze, Polished Brass, Brushed Nickel, Color Matched (Biscuit, Bone, White)
- Factory installed rigid
 ABS tile flange
- Optional pump location (whirlpool only)
- Acrylic skirt: Color Matched
- Metallic Finish (Whirlpool only): (Jets and suction fittings) Chrome, Polished Brass, Brushed Nickel

AVAILABLE SYSTEMS

WHIRLPOOL

- 8 whirlpool hydrotherapy jets including:
 - 3-jet back, shoulder and neck massage system
 - Dual-port high-flow spinning jets
 - High-flow directional jets
- 1.75 HP run-dry safe pump
- Electronic on/off control

AIR-WHIRLPOOL COMBINATION

- Whirlpool system plus:
 - Perimeter air channel lined with antimicrobial coating
 - Variable-speed, heated-air blower with automated purge-and-dry cycle
 - Electronic control with wave and pulse features
 - 1.5kW inline maintenance heater







COLOR & TRIM OPTIONS

Stock	Premium
Almond (C, M) Bone (C, M) Biscuit (C, M) White (C, M)	Black (C, M) Cashmere (M) Mexican Sand (M) Red (M) Sandbar (M) Sterling Silver (C, M)

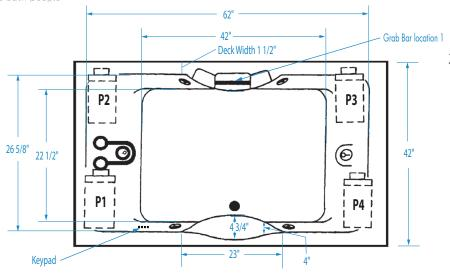
C = Color Matched Trim

M = Metallic Trim (Brushed Nickel, Chrome, Polished Brass)





Estate Series • Fax on Demand #1282

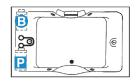


CLEARWATER

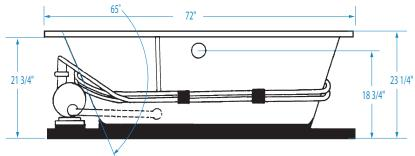
72 × 42 × 23 ¼ (1830 × 1070 × 590) inches (mm)







Note: For Air-whirlpool, no alternate pump/blower location available.





Note: Tub Only units do not come standard with the Pre-leveled ABS Support Base.

FEATURES Ibs (kg) Dimensional Tolerance ± 3/8". Dimensions needed for site preparation should be measured from the unit. Aquatic assumes no responsibility for preparatory work.

Type and Model #	Material	Jets	Pump	Air System	Blower	Heater	Controls	Drain	Pkg. Wt.
Whirlpool #AI7242R	Acrylic	8	1.75 HP	_	_	1.5 kw Inline (optional)	Electronic	Center Front	247 (112)
Air-Whirlpool #AI26LUX7242	Acrylic	8	1.75 HP	Channel	Variable speed	1.5 kw Inline	Electronic	Center Front	265 (120)

DIMENSIONS inches (mm)

Width	Depth	Height	Skirt
Overall / Net	Overall / Net	Overall / Net	Height
72 (1830)	42 (1070)	23 1/4 (590)	

SUMP DATA inches (mm)

Capacity to Min. Operating Overflow Capacity		WIDTH @	centerline	DEPTH @ centerline		
gal (ltr)	Capacity = gal (ltr)	Тор	Bottom	Тор	Bottom	
90 (340)	71 (269)	62 (1575)	42 (1065)	26 % (675)	22 ½ (570)	

PLUMBING DIMENSIONS inches (mm)

А	В	Drain Diameter / Clearance
6 ½ (165)	13 ½ (345)	2 (50) / 1/2 (10)

1) Where applicable, utilize cut-out templates packed with unit for deck cutouts.

2) $16 \times 16 (405 \times 405)$ minimum access required at pump/blower location(s).

3) If a (3T) tiling flange is selected, then the keypad is located opposite of the flange.

ELECTRICAL DATA

Component	Specification	Requirement
Pump	1.75 HP; 12 AMP; 120V	15 AMP; 120V, separate circuit; Class A GFCI
Optional Heater	1.5 kW; 12 AMP; 120V	15 AMP; 120V, separate circuit; Class A GFCI
Blower	1.0 HP; 9.5 AMP; 120V	15 AMP 1 pole, separate circuit, Class A GFCI

NOTE:

1) This whirlpool must be hard wired to the breaker box. Three outlets will be supplied on the air-whirlpool.