

SPECIFICATIONS

REEF™ SINGLE HANDLE TUB & SHOWER FAUCET TRIM KIT

Model

D501033T (Tub & Shower trim) D501533T (Shower only trim)

Description

- 4" square showerhead D460062
- All brass 6" showerarm
- · Diverter on spout
- Use with valve D1120 series (w/ stops) or D1150 series (w/o stops) or D1125 series (w/ stops) or D1155 series (w/o stops)
- Must order valve separately
- 1.75gpm (6.6L/min) maximum flow rate @80psi

Standards



- UPC/cUPC
- Energy Policy Act of 1992



• ASME A112.18.1M/ A112.18.1



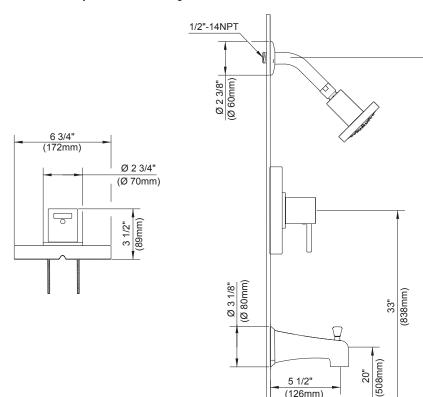
· ADA Accessibility Guidelines for Buildings and Facilities -4.27.4 Controls and Mechanisms

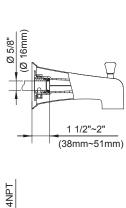
Danze products are covered by a manufacturer's limited "lifetime" warranty for manufacturing defects.



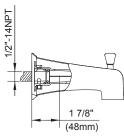
Finishes Available

- Chrome
- · Other: Refer to Price List for additional finish





(1651~1981mm) .82~.59



Submittal Information:	
Job Name:	Location:
Contractor:	Contact #:

(126mm)