INSTALLATION INSTRUCTIONS

Brass Trims for Thermostatic Valve (J-TH34/J-TH12)



STEP 1: FIND IMAGE AND/OR PART # OF TRIM THAT YOU PURCHASED

(THIS IS WHAT FINISHED PRODUCT WILL LOOK LIKE)









T878-TRIM

T874-TRIM

T886-TRIM

T885-TRIM













T478-TRIM

T474-TRIM

T488-TRIM

T484-TRIM

T570-TRIM

T573-TRIM











T592-TRIM



T586-TRIM



T585-TRIM



T537-TRIM



T539-TRIM



T536-TRIM



T778-TRIM







T786-TRIM



T785-TRIM



T737-TRIM



T739-TRIM



T736-TRIM



T178-TRIM



T174-TRIM



T188-TRIM



T184-TRIM



T530-TRIM



T532-TRIM



T538-TRIM





T572-TRIM T173-TRIM

CONTINUED

STEP 2: FIND YOUR PART NUMBER AND FOLLOW THE STEPS IN PICTURE

COMPONENTS

01 - J-TH34

02 - WALL

03 - DIAL SLEEVE - 1050-9-**

04 - DIAL POINTER - *1050-8-0*

05 - TEMPERATURE DIAL - *1050-6-** / 1050-7-0*

06 - SCREW - TH34-TH12-HRDW-0

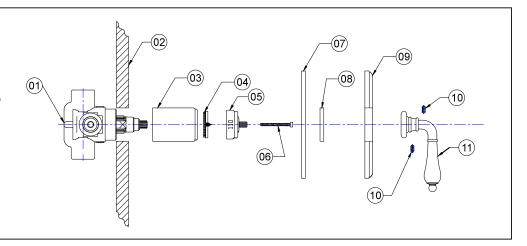
07 - PLATE GASKET - TH34-TH12-HRDW-0

08 - GASKET - 1050-10-0

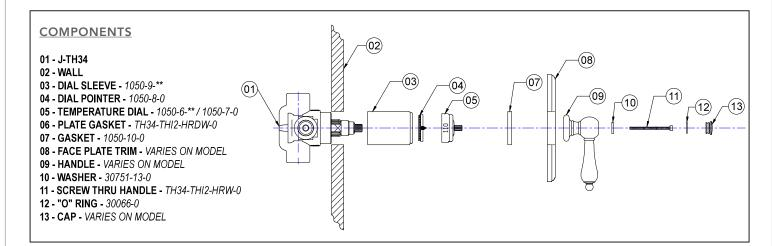
09 - FACE PLATE TRIM - VARIES ON MODEL

10 - SET SCREW - VARIES ON MODEL

11 - HANDLE - VARIES ON MODEL



T574-TRIM	T774-TRIM	T874-TRIM	T573-TRIM	T572-TRIM	T488-TRIM
T585-TRIM	T785-TRIM	T885-TRIM	T174-TRIM	T173-TRIM	T188-TRIM
T537-TRIM	T737-TRIM	T474-TRIM	T184-TRIM	T586-TRIM	T530-TRIM
T539-TRIM	T739-TRIM	T484-TRIM	T532-TRIM	T786-TRIM	
T536-TRIM	T736-TRIM	T570-TRIM	T538-TRIM	T886-TRIM	



T578-TRIM T178-TRIM T592-TRIM T878-TRIM T778-TRIM T478-TRIM T792-TRIM

INSTALLATION INSTRUCTIONS

Brass Trims for Thermostatic Valve with Built In 2 way & 3 way Diverter/Volume Control (J-TH34-686/J-TH34-688)



STEP 1: FIND IMAGE AND/OR PART # OF TRIM THAT YOU PURCHASED



T8574-TRIM



T8757-TRIM



T8586-TRIM



T8585-TRIM



T7537-TRIM



T7572-TRIM



T7532-TRIM



T7530-TRIM



T7538-TRIM



T7502-TRIM



T7503-TRIM



T9574-TRIM



T9757-TRIM



T9586-TRIM



T9585-TRIM



T8537-TRIM



T8572-TRIM



T8532-TRIM



T8530-TRIM



T8538-TRIM



T8502-TRIM



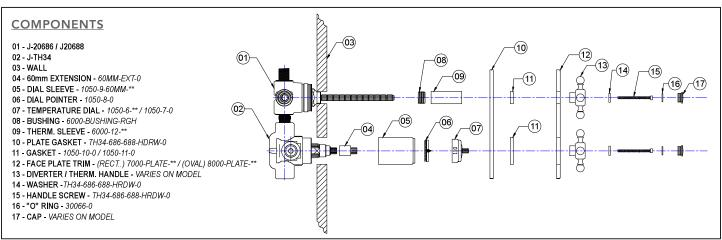
T8503-TRIM

CONTINUED ----

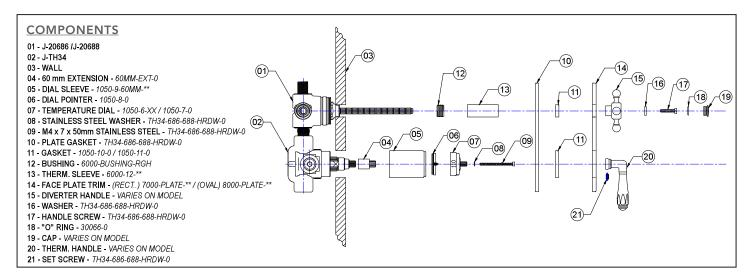
STEP 2: FIND YOUR PART NUMBER AND FOLLOW THE STEPS IN PICTURE

COMPONENTS 01 - J-20686 / J-20688 (01) 02 - J-TH34 03 - WALL 04 - 60mm EXTENSION - 60MM-EXT-0 05 - DIAL SLEEVE - 1050-9-60MM-** 06 - DIAL POINTER - 1050-8-0 (02) **07 - TEMPERATURE DIAL - 1050-6-** / 1050-7-0** 08 - STAINLESS STEEL WASHER - TH34-686-688-HRDW-0 09 - M4 x 7 x 50mm STAINLESS STEEL - TH34-686-688-HRDW-0 10 - BUSHING - 6000-BUSHING-RGH 11 - THERM. SLEEVE - 6000-12-** 12 - PLATE GASKET - TH34-686-688-HRDW-0 13 - GASKET - 1050-10-0 / 1050-11-0 14 - FACE PLATE TRIM - (RECT..) 7000-PLATE-** / (OVAL) 8000-PLATE-** 15 - DIVERTER HANDLE - VARIÉS ON MODEL 16 - THERM. HANDLE - VARIES ON MODEL 17 - SET SCREW - TH34-686-688-HRDW-0

T7537-TRIM T7530-TRIM T7503-TRIM T8537-TRIM T8530-TRIM T8503-TRIM T7572-TRIM T7538-TRIM T8585-TRIM T8572-TRIM T9585-TRIM T8538-TRIM T7532-TRIM T7502-TRIM T8586-TRIM T8532-TRIM T8502-TRIM T9586-TRIM



T8757-TRIM T9757-TRIM




T8574-TRIM T9574-TRIM

INSTALLATION INSTRUCTIONS

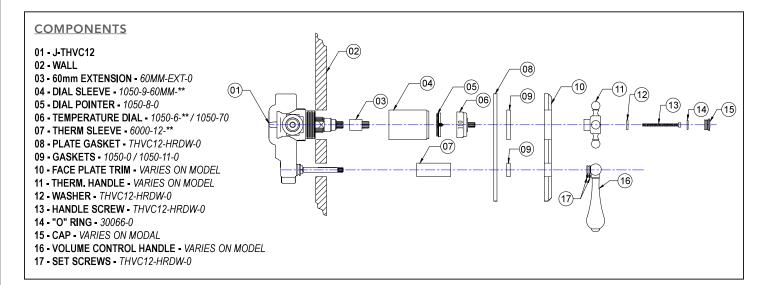
Brass Trims for Thermostatic Valve with Integral Volume Control (J-THVC12)



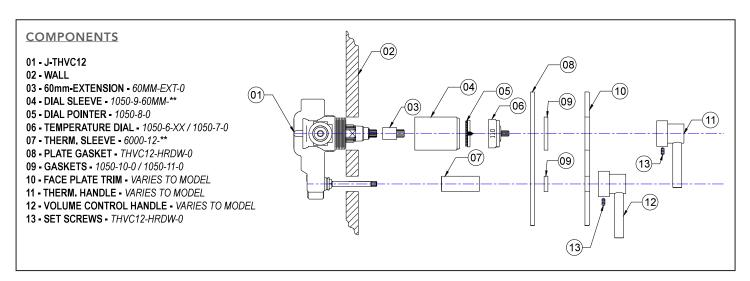


CONTINUED —

STEP 2: FIND YOUR PART NUMBER AND FOLLOW THE STEPS IN PICTURE



T6592-TRIM T6534-TRIM T6574-TRIM T4574-TRIM T6579-TRIM T6577-TRIM



T6757-TRIM T6536-TRIM T6530-TRIM **T6570-TRIM** T6586-TRIM **T6000-TRIM T6532-TRIM** T6502-TRIM T6503-TRIM T6585-TRIM **T4757-TRIM** T6538-TRIM T6599-TRIM T4586-TRIM **T6572-TRIM** T6547-TRIM T4585-TRIM T6537-TRIM

CARE INSTRUCTIONS

In order to maintain the high quality finish of JACLO products, please adhere to the following product care instructions:

Cleaning JACLO products: For routine cleaning, simply use a soft damp cloth and common household soap, then rinse and dry. Proper care of your product is important because most water contains calcium that deposits on surfaces, forming unpleasant spots. This can be avoided by routine cleaning and drying after every use. Use only mild soap based detergents.

Never use abrasive cleaners, bleach, disinfectants or cleaning products containing alcohol, ammonia, hydrochloric or phosphoric acids as they will damage the product finish.

Please note: Your product warranty may not be valid if the above cleaning guidelines are not followed.

The use of water softeners, which are loaded with salt, will destroy any finish in time. Use of water softeners void all warranties.

WARRANTY

<u>Residential Warranty</u>: Your new plumbing fixture is warranted by **JACLO INDUSTRIES**, 129 Dermody Street, Cranford, NJ 07016. This warranty is extended to original consumer purchasers only. This warranty gives you specific legal rights, and you may also have other rights which vary from state to state.

The product (including the finish on the product but excluding any custom finishes and any installation hardware not supplied by JACLO) is warranted to be free from defects in material or workmanship under normal use and service for the lifetime* of the fixture, so long as the original consumer purchaser owns it. JACLO's sole obligation under this or any other warranty is limited to repairing or replacing at JACLO's option, without labor, any part or parts of the fixture which fall to conform to such warranty.

JACLO WILL NOT BE LIABLE FOR ANY CONSEQUENTIAL OR INCIDENTAL DAMAGES CAUSED BY A BREACH OF THIS OR ANY OTHER WARRANTY.

Some states do not allow the exclusion of limitation of incidental or consequential damages, so the above limitation may not apply to you.

To secure warranty performance, the original consumer purchaser must have the fixture properly and professionally installed in accordance with all codes and installation instructions.

Items and actions that will void the JACLO warranty are:

- Abuse, misuse, neglect and accidental damage
- Improper cleaning care of maintenance of the fixture
- Alteration of the fixture in any way including removal of a flow regulator/restrictor

All warranty claims must be made in accordance with the JACLO return policy (see below).

JACLO does not authorize any distributor, retailer or other person to modify this warranty or assume any liability on its behalf with respect to it. Any question regarding the operation of warranty should be addressed to JACLO's warranty department.

*Due to the unpredictable environment, all kitchen drains, strainers and garbage disposal flanges are warranted for the period of one year from date of purchase from an authorized JACLO dealer

<u>Commercial Warranty</u>: JACLO extends the above warranty for a period of one year from date of purchase to purchasers of products for industrial, commercial, business and all non-private residential uses.

REVISED 7.15.201