

SPECIFICATIONS

LOGAN SQUARE™ TRIM ONLY SINGLE HANDLE PRESSURE BALANCE TUB & SHOWER FAUCET

Model

D500036T (Tub & Shower trim) D500536T (Shower only trim) D510436T (Valve only trim)

Description

- 4" square 1F showerhead D460049, 2.5GPM (9.5LPM) maximum flow rate @ 80 psi
- 6" brass showerarm
- Solid brass handle
- Diverter on spout
- Use with valve: D112000BT (w/ stops) or D115000BT (w/o stops) or D112500BT (w/ stops) or D115500BT (w/o stops)

Standards



- UPC/cUPC
- Energy Policy Act of 1992



• ASME A112.18.1M/ A112.18.1



 ADA Accessibility Guidelines for Buildings and Facilities -4.27.4 Controls and Mechanisms

2.5 2 1.5 1 0.5 20 40 60 80 PSI

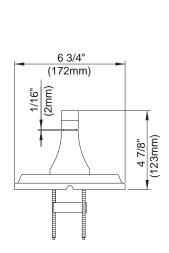


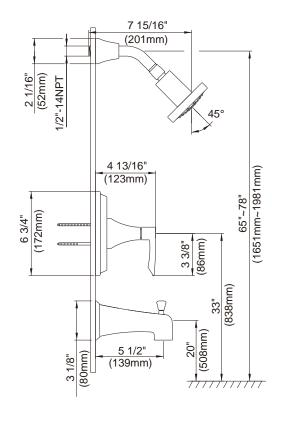
Finishes Available

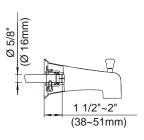
- Chrome
- Other: Refer to Price List for additional finish

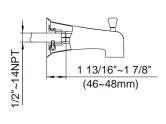
Warranty

Danze products are covered by a manufacturer's limited "lifetime" warranty for manufacturing defects.









Contractor: _

Job Name: _____

Location: _____