



## **Features**

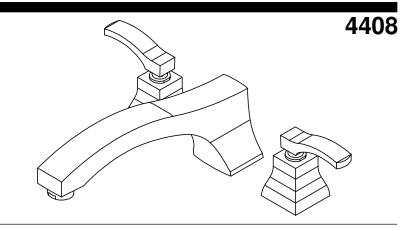
- Over 30 finishes including 14 PVD finishes

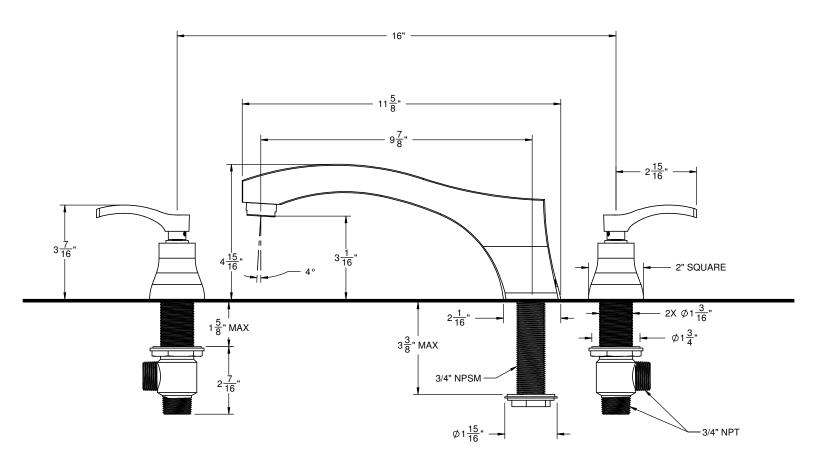
- All brass construction
  1/4 turn 3/4" high flow ceramic disc valves
  16 gallons (60.6 L) per minute maximum flow rate
  For custom options, see www.calfaucets.com

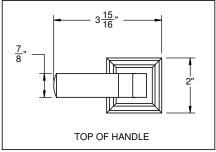
## Codes/Standards Applicable

Meets or exceeds the following at date of manufacture:
• ASME A112.18.1-2005/CSA B125.1-05

- ADA (with lever handles)







THROUGH-HOLE SPECIFICATIONS

SPOUT: Ø1" MIN VALVE: Ø1-1/4" MIN