

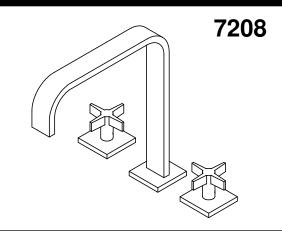
Features

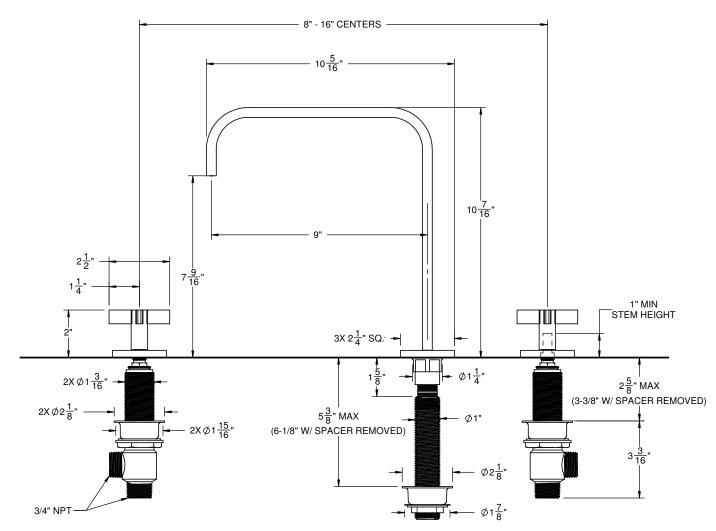
- 9" spout center to center 1/4 turn 3/4" high flow ceramic disc valves 10 gpm (37.9 L/min) max flow rate Solid brass construction

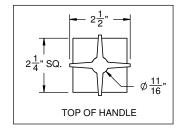
- Over 30 finishes including 15 PVD finishes

Codes/Standards ApplicableProduct meets or exceeds the following:

ASME A112.18.1/CSA B125.1







THROUGH-HOLE SPECIFICATIONS			
<u>M</u>	<u>IN</u> <u>E</u>	RECOMMENDE	<u>MAX</u>
SPOUT: Ø1 VALVE: Ø1	-1/4" -1/4 "	Ø 1-3/8" Ø 1-3/8"	Ø1-5/8" Ø1-3/4"