



3-Hole Deck Mounted Bathtub Filler

ROHL Cisal Bath

AC252L (Ornate Metal Lever)
AC252LM (Classic Metal Lever)
AC252X (Cross Handle)
AC252LP (White Resin Lever)

FEATURES

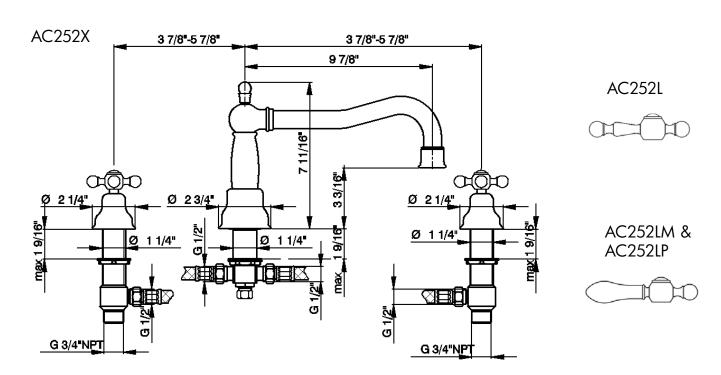
- 3-hole bathtub filler
- 3 x 1 3/8" hole cutouts
- 1/4-turn ceramic disc valves
- Fixed spout
- Spout and valve housing made from solid brass
- 12 GPM @ 60 PSI
- Spout is 2-piece rough and trim
- 3/4" NPT connectors

FINISHES

- Polished Chrome
- Polished Nickel
- Satin Nickel
- Tuscan Brass
- •Inca Brass

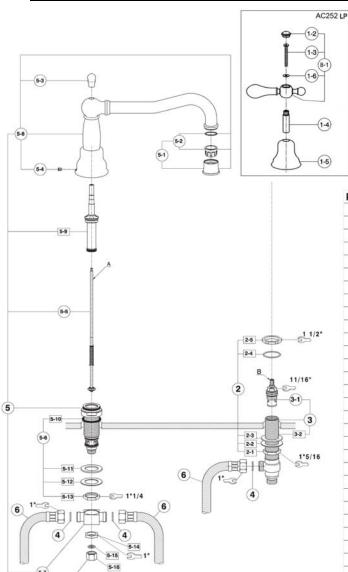
WARRANTY

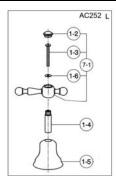
- Limited Lifetime*
- * No Warranty on Tuscan Brass Finish (TCB)

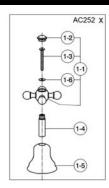


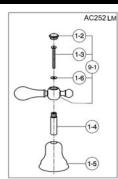


AC252 Spare Parts









POS.	DESCRIPTION	CODE
1-1	Cross handle "Cold" mark with screw and cap - 3 hole lavatory	ZZ 92112 0
1-1	Cross handle "Hot" mark with screw and cap - 3 hole lavatory	ZZ 92111 0
1-2	Cap for handle "AR" "Cold"	ZZ 93861 0
1-2	Cap for handle "AR" "Hot"	ZZ 93862 0
1-3	Screw M.4x40	ZZ 92679 0
1-4	Extension for headvalve "AA" - long	ZZ 92672 0
1-5	Escutcheon "AR"	ZZ 92598 C
1-6	Ring in brass 12x4,3x1	ZZ 92673 C
2	Installation set basin mixer	ZZ 93444 C
3	Tail piece-basin mixer right (mtd conn.)	ZZ 94249 C
3	Tail piece-basin mixer left (mtd conn.)	ZZ 94250 C
3-1	Ceramic headvalve 1/2" right 90°	ZZ 94251 0
3-1	Ceramic headvalve 1/2" left 90°	ZZ 94252 0
4	Gasket rubber 18,5x11x2	ZZ 92714 0
5	Spout bath mixer "AC" without diverter	ZZ 94253 (
5-1	Overfill with M.28x1 Cascade	ZZ 94254 (
5-2	Mousseur cartridge M.28x1 Cascade	ZZ 94255 (
5-3	Knob for bath spout	ZZ 94256 (
5-4	Screw Inox M6x8	ZZ 92668 (
5-5	Diverter's rod	ZZ 94257 (
5-6	Installation set for deck-mounted spout	ZZ 94258 (
5-7	Cross connection for bath mixer	ZZ 94259 (
5-8	Spout bath mixer "AC"	ZZ 94260 (
6	Flex 1/2" x 1/2" L.500	ZZ 93077 (
7-1	Ornate Metal lever handle "Cold" mark - 3 hole lavatory	ZZ 92117 (
7-1	Ornate Metal lever handle "Hot" mark - 3 hole lavatory	ZZ 92118 0
8-1	Porcelain lever with "Cold" mark - 3 hole lavatory	ZZ 92262 0
8-1	Porcelain lever with "Hot" mark - 3 hole lavatory	ZZ 92263 (
9-1	Classic Metal lever with "Cold" mark - 3 hole lavatory	ZZ 95033 (
9-1	Classic Metal lever with "Hot" mark - 3 hole lavatory	ZZ 95034 (