ASSEMBLY INSTRUCTION

1AHXL or C

WIDESPREAD LAVATORY SET





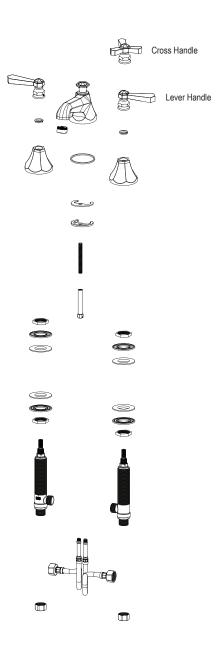
1AHXC

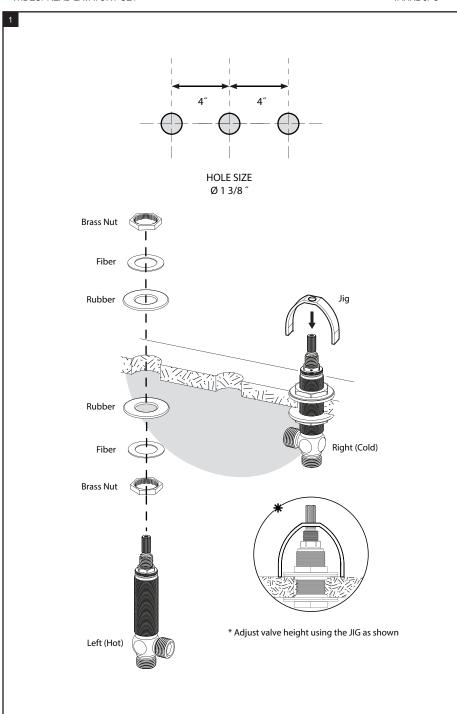
REMOVAL OF FAUCET:

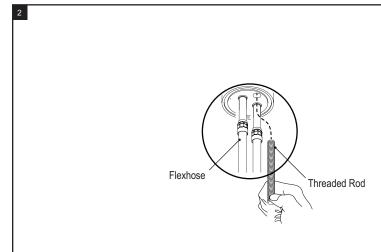
Always turn the water supply off before removing the existing faucet or disassembling a valve. Open both faucet handles to relieve water pressure and to ensure that the water has been successfully turned off.

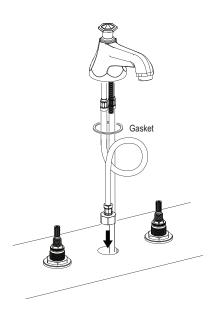
CARE OF FAUCET:

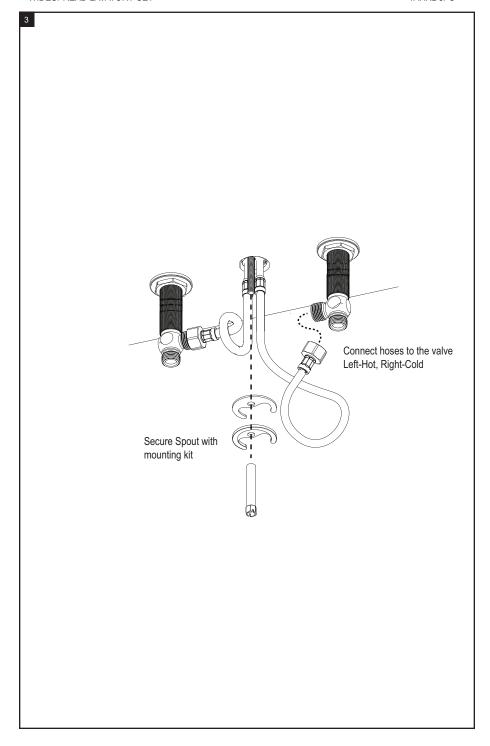
The use of warm water and a soft cloth is all that is required to clean Rubinet products. The patina of our living finishes (Oil Rubbed Bronze & Tuscan Brass) will change as a result of normal use. Applying Mineral Oil on occasion will create a softer look, subtle color changes and character.

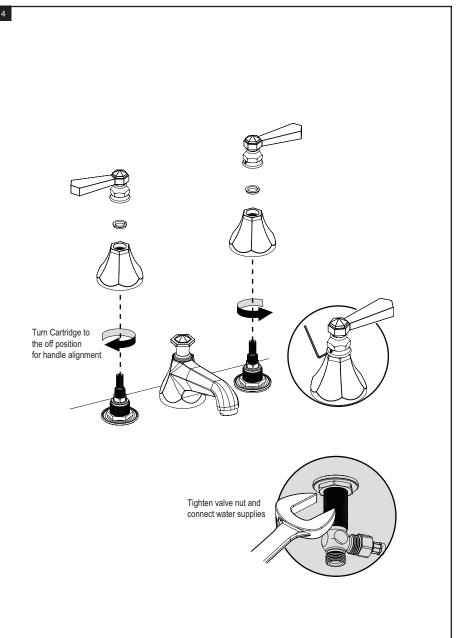








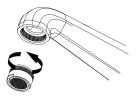




5

AERATOR REMOVAL





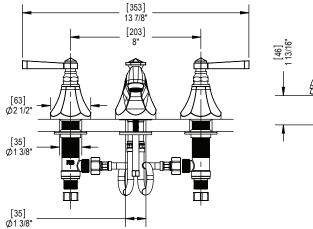
Turn counter-clock wise to unscrew.

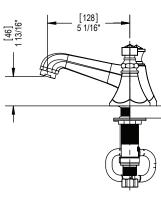
FEATURES:

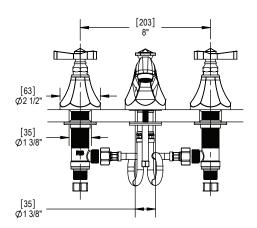
- Brass construction with choice of 21 finishes
- Two lever or cross handles
- Quater turn Ceramic Disk cartridges
- -- 1.5 gpm @ 60 psi (Helps meet CalGreen regulation)

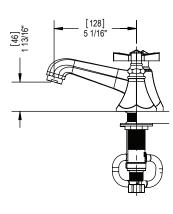
APPROVAL:

- AB1953 / NSF61
- ASME A 112.18.1
- CSA B125.1









CONTACT US:

If you need assistance with installation, replacement parts or have any questions regarding your Rubinet product, please call a Customer Service representative at: 905-851-6781 toll free 1-800-461-5901 or visit **www.rubinet.com**