
THE **Rubinet** FAUCET COMPANY

ASSEMBLY INSTRUCTION

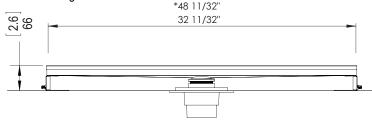
130600

9FSD<u>30/9FSD40</u>

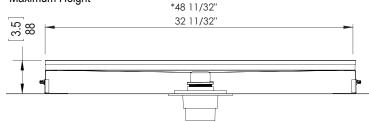
LINEAR SHOWER DRAIN



Minimum Height



Maximum Height





9FSD32 (32[°]) / 9FSD42 (48[°])



9FSD33 (32[°]) / 9FSD44 (48[°])

REMOVAL OF FAUCET:

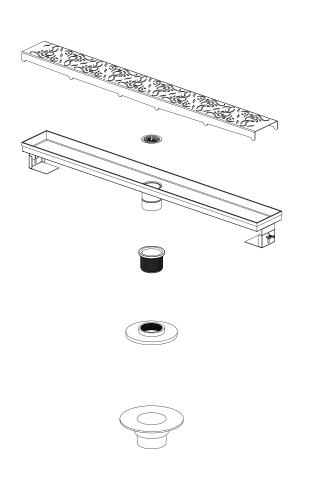
Always turn the water supply off before removing the existing faucet or disassembling a valve. Open both faucet handles to relieve water pressure and to ensure that the water has been successfully turned off.

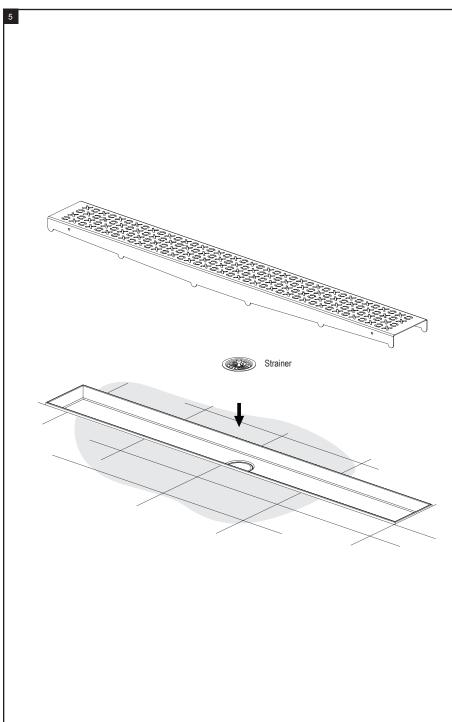
CARE OF FAUCET:

The use of warm water and a soft cloth is all that is required to clean Rubinet products. The patina of our living finishes (Oil Rubbed Bronze & Tuscan Brass) will change as a result of normal use. Applying Mineral Oil on occasion will create a softer look, subtle color changes and character.

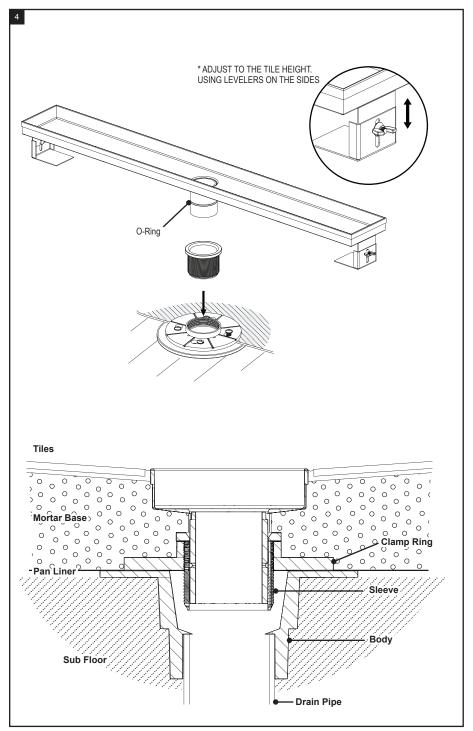
CONTACT US:

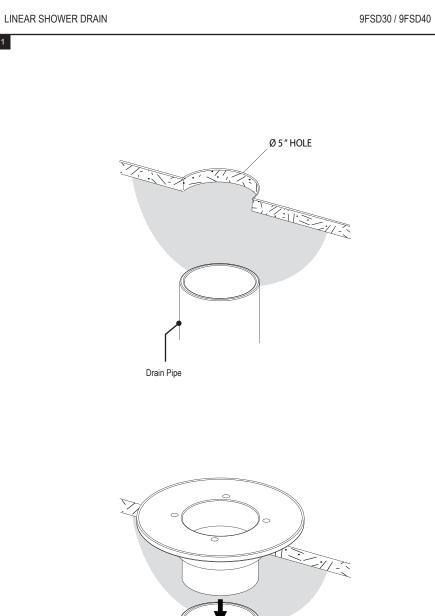
If you need assistance with installation, replacement parts or have any questions regarding your Rubinet product, please call a Customer Service representative at: 905-851-6781 toll free 1-800-461-5901 or visit **www.rubinet.com**





9FSD30 / 9FSD40





2

