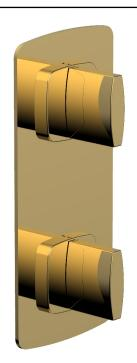


4-519



PRODUCT FEATURES

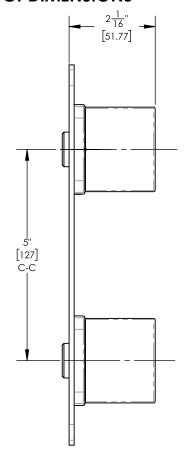
- Style: Contemporary
- Collection: Radi
- Temperature Controlled By Thermostatic
- Blade Handle

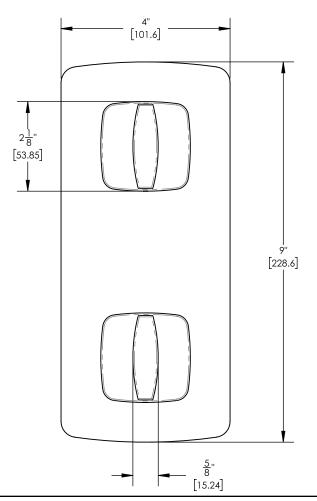
.

■ TECHNICAL DETAILS

ADA Compliance: No Access Hole: 3" x 8" Number of Handles: 2 Handle Spread: 5" Top Handle Turn Angle: Quarter Turn Bottom Handle Turn Angle: 115° - 118° Installation Type: Wall Mounted Primary Material: Brass Valve Material: Ceramic Flow Restriction: 6.5 gpm Water Pressure Maximum: 85 PSI Water Pressure Minimum: 20 PSI Water Pressure Recommended: 60 PSI

PRODUCT DIMENSIONS





www. phylrich.com

1261 Logan Avenue, Costa Mesa, California 92626.

Phone: 714.361.4800 Fax: 714.617.3120

CODES & STANDARDS

ASME A112.181/ CSA B1251, ASME 112.18.2/ CSA B125.2, ANSI NSF, CEC