Libella® Touchless Wall-Mount Faucet

FEATURES

- The choice of self-generating hydropowered ECOPOWER® system or AC system
- Micro-sensor positioned underneath the spout head provides accurate hand detection and ensures smooth, consistent water distribution
- Vandal resistant nozzle
- Aerated flow
- Durable chrome plated spout body
- Kit includes spout body, controller box, and mounting hardware (supply lines not included)
- Equipped with 0.5 gpm flow control. 0.17 gpc, 20 sec continuous flow

MODELS

☐ T23L53E#\$\$

- TLE23010U3#\$\$ (Libella WM L Spout 20 sec continuous)
- TLE03502U3 (Controller: ECOPOWER, 0.17 gpc, 20 sec continuous)

☐ T23L53EM#\$\$

- TLE23010U3#\$\$ (Libella WM L Spout 20 sec continuous)
- TLE03502U3 (Controller: ECOPOWER, 0.17 gpc, 20 sec continuous)
- TLM10 (Mixing Valve)

☐ T23L53ET#\$\$

- TLE23010U3#\$\$ (Libella WM L Spout 20 sec continuous)
- TLE03502U3 (Controller: ECOPOWER, 0.17 gpc, 20 sec continuous)
- TLE05701U (Thermostatic Mixing Valve)

□ T23L53A#\$\$

- TLE23010U3#\$\$ (Libella WM L Spout 20 sec continuous)
- TLE01502U (Controller: AC, 0.17 gpc)

☐ T23L53AM#\$\$

- TLE23010U3#\$\$ (Libella WM L Spout 20 sec continuous)
- TLE01502U (Controller: AC, 0.17 apc)
- TLM10 (Mixing Valve)

☐ T23L53AT#\$\$

- TLE23010U3#\$\$ (Libella WM L Spout 20 sec continuous)
- TLE01502U (Controller: AC, 0.17 gpc)
- TLE05701U (Thermostatic Mixing Valve)

COLORS/FINISHES

#CP Polished Chrome

OPTIONAL ACCESSORIES

THP3237 - Swivel Coupling



ECOPOWER or AC SYSTEM

PRODUCT SPECIFICATION

TOTO Model #_____ Choice of self-generating hydropowered ECOPOWER system or AC system. The faucet shall have maximum of 20 seconds continuous flow (0.17 gpc). The faucet shall have self-adjusting sensor. Product equipped with 0.5 gpm flow regulator

CODES/STANDARDS

- Operates below federally mandated consumption limit of 0.25 gpc
- Complies to California Green Building Code, CALGreen max flow of 0.20 gpc
- Meets or exceeds ASME A112.18.1/CSA B125.1, and NSF 372
- Meets or exceeds UL 1951, CSA C22.2 No.14 and 68 (AC systems only)
- Certifications: IAPMO(cUPC), California Energy Commission (CEC), State of Massachusetts, and others
- Complies with City of Los Angeles Water Efficiency Ordinance
- ADA compliant
- Complies with Federal and State statutes as low-lead (contains a weighted average of 0.25% lead or less)
- Complies with CA Prop 65 warning requirements







*For codes and standards of mixing valves TLM10 and TLE05701U, please refer to corresponding product spec sheet

Libella® Touchless Wall-Mount Faucet

SPECIFICATIONS

Туре	ECOPOWER	AC
Power Supply	Hydropower Generation (self-powering power supply)	AC 120V
Sensor Detection Range	5-1/8" ~ 7-7/8" (130 ~ 200 mm) Sensor is self-adjusting	
Water Supply Pressure	Min (Dynamic/Flowing) Pressure: 15 psi (100 kPa) Max (Static) Pressure: 80 psi (551 kPa)	
Water Supply	G 1/2" (1/2" NPSM compatible)	
Inlet Temperature Range	39-110°F (4-43°C)	
Ambient Temperature	32-104°F (0-40°C)	
Humidity	Max. 90% RH	
Flow Rate	0.17 gpc (0.63 Lpc)** - max 20 second Continuous*** (0.17 gpc = 0.5 gpm x 20/60 sec) Equipped with 0.5 gpm flow control	
Warranty	Three years	

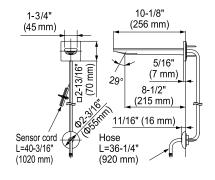
NOTE

Following the federal mandate for water efficiency outlined in the Environmental Protection Act of 1992, faucets can be rated for water consumption based on two categories: Flow Rate and Water Consumption. TOTO uses the water consumption standard because it is the most accurate method of measuring water use. TOTO faucets also comply with the CALGreen Guideline of water usage.

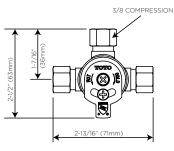
Water Savings

TOTO Continuous [20 sec.] faucet (0.17 gpc): 32% savings over Federal Standard (0.25 gpc) 15% savings over CAL Green (0.20 gpc)

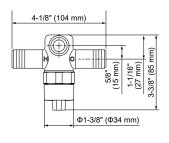
Libella Touchless Faucet, Wall-Mount



Available Mixing Valves



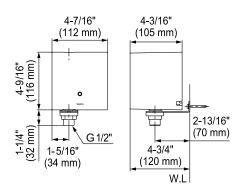
Hot/Cold Mixing Tee (TLM10)



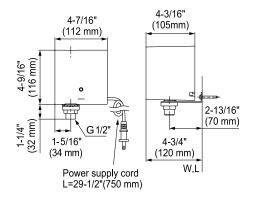
G1/2" (1/2" NPSM Compatible) threaded fittings

Thermostatic Mixing Valve (TLE05701U)

ECOPOWER Controller



AC Controller



TOTO_®

These dimensions and specifications are subject to change without notice

^{**}Gallons per cycle (gpc) is the amount of water discharged per usage cycle.

^{***}Continuous means that water is dispensed for a continuous 20 second cycle.