## 67" SCOFIELD FREESTANDING RESIN TUB

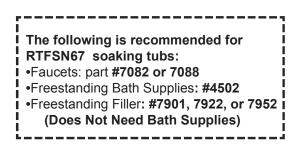
Cat. No. RTFSN67





L:	67"
W:	31-1/2"
H:	21-1/2"

Water depth: 16-3/4" to top of tub Water depth: 14" to overflow Overflow slot diameter: 3" Center of drain to back of rim: 15-5/8" Bottom of drain to floor: 3-5/8" Bathing well to floor: 4-1/4"

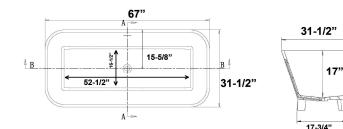


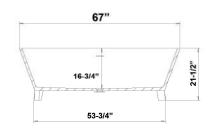
Gallon Capacity:	70
Shipping Weight:	355 lbs.
Empty Weight:	273 lbs.
Filled Weight:	854 lbs.

## Features:

- ▶ Poly-resin blend is the same color throughout
- ▶ Rim measurement: 1-1/8"
- ► Angle slope of tub: 22°
- ► Continuous rim
- ► Available in Matte or Gloss finish
- ► No faucet holes
- ► Built-in overflow slot
- Includes white pop-up drain
- ► Tub is thoroughly inspected before shipment
- ► Tub is not compatible with the air jet system

Tub Colors:WHMatte WhiteWHGL Gloss White







Dimensions of fixture are nominal and specifications subject to change without notice.