55" ANTONIO **CAST IRON ROLL TOP TUB**

Cat. No. CTRN54





L: 54" W: 30-1/8"

H: 24" (from floor to top of tub)

 $19-\frac{1}{4}$ " (from bottom of tub to top of tub)

The following is recommended for CTRN54 tubs without faucet holes:

- •Faucet: part #4602, 4604 or 7082
- •Rigid, freestanding supplies: Part #4502
- •Leg tub drain: part #5599

Gallon Capacity: 36 Shipping Weight: 475 lbs. Empty Weight: 247 lbs. Filled Weight: 547 lbs.

Features:

- ▶ Inside finish is white enamel
- ► Cast Iron ball and claw feet
- ► Tub exterior is white (epoxy)
- ► No faucet holes
- ► Non-skid strips
- ► Continuous rolled rim
- ► Feet are attached and leveled before shipment
- ► Tub is thoroughly inspected before shipment

Foot Finishes:

UF Unfinished

BL Painted Black

BQ Painted Bisque

PB Polished Brass



CP Polished Chrome

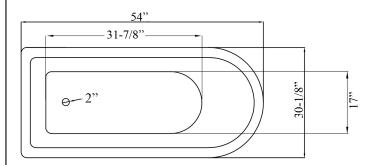
WH Painted White

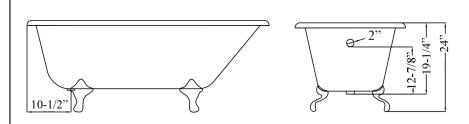
PN Polished Nickel

SN Brushed Nickel

ORB Oil Rubbed Bronze

Custom Colors Available (inside of tub is always white enamel): Painted bathtubs are considered "special order" and are not returnable \$160 Bisque or Black \$250 Designer Color





TUB WALL MOUNT FILLER WITH HANDSHOWER

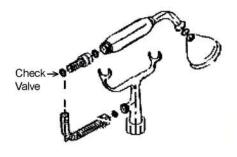
Cat. No. 4604











Features:

- ▶ Brass construction
- ► Elephant spout length is 5-3/4"
- ► Flow rate is 3.7 GPM
- ► Available with metal cross handles (4604-MC) or metal lever handles in 2 different styles (4604-ML, 4604-ML2)
- ► Metal cross handles feature "H" and "C" for hot and cold
- ► Metal telephone style hand shower with cradle and hose
- ► Handshower flow rate 2.5 GPM
- ► Handshower includes backflow preventer
- ► Swivel Mounts adjust centers from 3" to 12"
- ► Faucet centers are 7" without swivel mounts
- ► For tub wall installation
- ► 1/4 Turn ceramic disc cartridges
- ▶ To be used with double offset bath supplies, Part #5576
- ► This faucet can also be used with rigid freestanding supplies, Part #4502 with adjustable swivel mounts removed

Finishes:

BP Polished Brass

SN Brushed Nickel

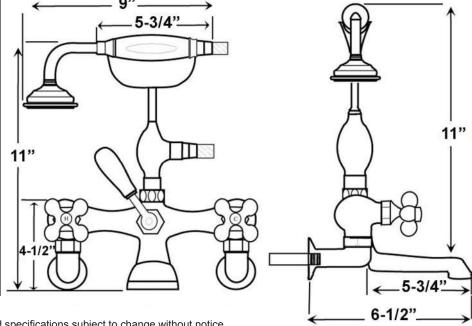
CP Polished Chrome

PN Polished Nickel

ORB Oil Rubbed Bronze



Adjustable Swivel Mounts



Dimensions are nominal and may vary. Dimensions and specifications subject to change without notice.

FREESTANDING BATH SUPPLIES

Cat. No. 4502-PL



▶ 0.800" Outer diameter

➤ 0.595" Inner diameter ➤ 0.090" Thickness of wall



H: 30" (30-1/2" with nut)



Features:

- ▶ 5" Shaft included
- ► Stops included
- ► ½" Pipe thread inlet
- ▶¾" Flare outlet
- ► Wall support assemblies included
- ► Porcelain lever handles
- ► Available in 5 finishes
- ► Should not be used with leg tubs that have factory drilled holes.

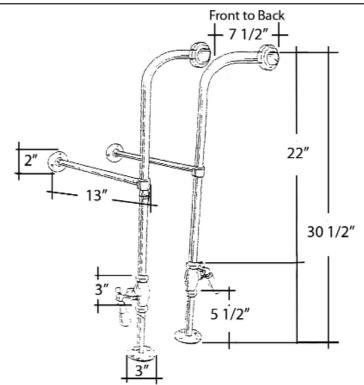
Finishes:

CP Polished Chrome

PN Polished NickelBP Polished Brass

ORB Oil Rubbed Bronze

SN Brushed Nickel



Use on concrete floors requires special installation. We recommend using a plumbing proffessional.

Dimensions are nominal and may vary. Dimensions and specifications subject to change without notice.

LEG TUB DRAIN

Cat. No. 5599





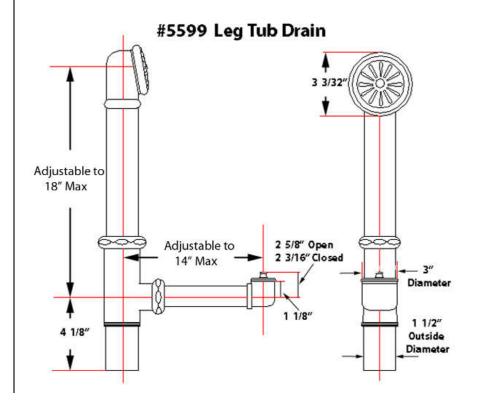
Escutcheon Height: 1-1/4"

Features:

- ► Brass Construction
- ► Twist-and-lift stopper
- ► Includes deep escutcheon
- ► Height adjustable 15"-18"
- ▶ Depth adjustable 12"-14"
- ► Includes deep escutcheon
- ► Available in 5 Finishes

Finishes:

CP Polished ChromeBP Polished BrassSN Brushed NickelPN Polished NickelORB Oil Rubbed Bronze



Dimensions and specifications subject to change without notice.