



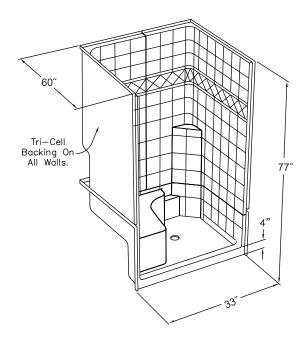
SPECIFICATIONS

AcrylX MultiPiece Low Threshold Shower with Molded Seat 60" x 33" Standard Valve Kit Package

6033 SH 1S 3P 4.0 L WH STD VPKG 6033 SH 1S 3P 4.0 L BN STD VPKG 6033 SH 1S 3P 4.0 L B STD VPKG 6033 SH 1S 3P 4.0 R WH STD VPKG 6033 SH 1S 3P 4.0 R BN STD VPKG 6033 SH 1S 3P 4.0 R B STD VPKG







Accessories:

- 2" Chrome strainer brass drain with friction seal
- Zurn Shower Lever Handle and Etched Cover Plate
- Zurn Pressure Balancing Quick Connect Valve
- Hansgrohe Croma E 100 3-Jet Handshower
- Hansgrohe Techniflex Hose 63 in.
- Hansgrohe Showerarm and Cover Plate 6 in.
- Hansgrohe Showerarm Mount for Handshower
- Hansgrohe E Wall Mount Handshower Bracket

MODEL NUMBERS:

6033 SH 1S 3P 4.0 L WH STD VPKG 6033 SH 1S 3P 4.0 L BN STD VPKG 6033 SH 1S 3P 4.0 L B STD VPKG 6033 SH 1S 3P 4.0 R WH STD VPKG 6033 SH 1S 3P 4.0 R BN STD VPKG 6033 SH 1S 3P 4.0 R B STD VPKG

SPECIFICATIONS:

Outside Dimensions: 33" W x 60" L x 77" H Seat Dimensions: 22" W x 18.5" L x 21" H Shipping Dimensions: 46" W x 60" L x 48" H

Shipping Weight: 313 lbs. Net Weight: 300 lbs. Threshold Height: 4"

PANELS:

Shower Base: 33" W x 60" L x 28" H Side Wall Panel Left: 33" W x 30" L x 49" H Side Wall Panel Right: 33" W x 30" L x 49" H

PACKAGE OPTIONS:

- White (WH), Bone (BN) or Biscuit (B) Shower Panels
- Standard, Plus 24, Plus 36, Freedom, or Prestige
- Flange Trim Molding Kit
- Multi-Piece Window Trim Kit

FEATURES:

- Premium marine grade gel-coat, three piece shower with 6" classic tile pattern design and diamond accent
- Armacore reinforced walls for placing grab bars anywhere (not dependent on stud locations)
- Easy shower wall assembly pin-lock system allowing front side installation
- Precision fit wall panel seams (match into grout pattern)
- Grip-Sure[™] floor texture
- Self supporting, pre-leveled shower base (no mudset required)
- Shower door friendly (squared corners allow door installations)
- Ships pre-assembled, heavy duty crating protects product in transit


CODES:

IPC, UPC, ANSI Z 124.2, NAHB, HUD, FHA

CODES:

30 Year Limited Lifetime Warranty (on shower panels)*

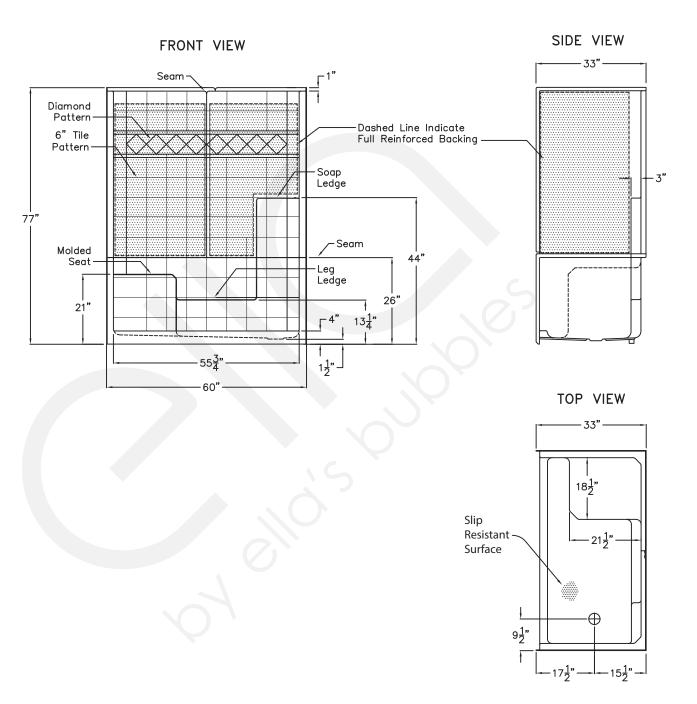








Low Threshold Shower 60" x 33" **6033 SH 3PS** - Left or Right Seat *Left Seat Shown



DUE TO THE NATURE OF THE MATERIALS DIMENSIONS MAY VARY $\pm~1/2$ "


In an effort to continually improve our product, specifications and configurations are subject to change without notice. Before ordering or installing, consider future access to essential equipment. Due to the nature of the materials, dimensions may vary \pm 1/2".



Low Threshold Shower Features

STRENGTH

Armorcore & Steel Reinforced Walls



Fiberglass resin structural substrate cures to a seamless strong encasement.

All panels are backed with armorcore backing, accessories can be installed anywhere.

Applied acrylic finish surface.

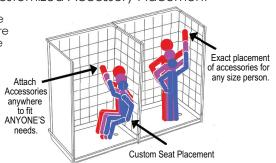
Twice the weight and twice the raw materials used in the construction of our showers than listed by any of our competitors.

Armorcore reinforced core walls and high density base.

ADAPTABILITY

Customized Accessory Placement

The armorcore reinforced core walls allow the fixtures to be installed right onto the wall studs by eliminating the need for a drywall backing.



SHOWER DOOR FRIENDLY

Your choice: Curtain or Door

Square corners in Ella shower construction allow for framed or frameless shower doors to be installed.




Image for Illustration only

FRONT SIDE INSTALLATION

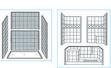
Aluminum Pin and Slot System for a contractor friendly front side installation.

An installation may be finished in a fraction of the time. No more need to get behind the panels to bolt large panels together.





INTEGRAL





AVAILABILITY

Your Project won't be held up

Ella showers are manufactured, inspected and shipped directly from the factory within 5 - 7 business days.

Rush orders are available upon request (white only).

No order is too big or small.

SMART PACKING



In stock for Rapid Ship

4" LOW THRESHOLD DETAILS



