

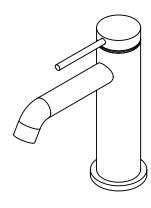
D Street SINGLE HOLE LAVATORY FAUCET

Features

- Available in 28 finishes including 13 PVD finishes
- All brass construction
- 4-3/16" spout center to center
- Single handle operation cartridge with ceramic disk
- Flexible braided hoses for ease of installation
- ϕ 1-1/4" all brass touch style pop up drain assembly
- 1.2 gpm (4.5 L/min) max flow rate

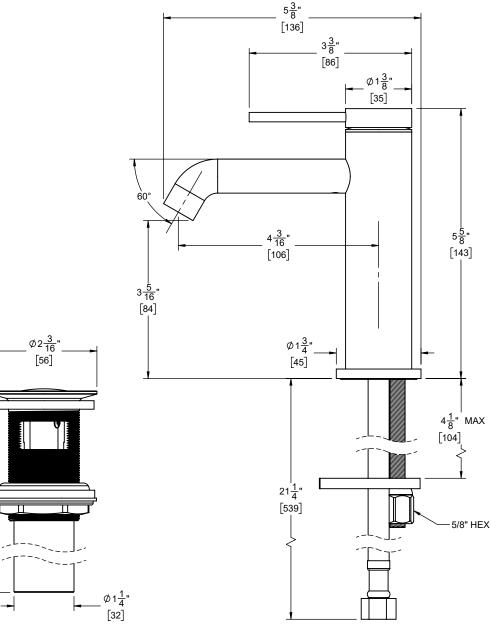
Codes/Standards Applicable

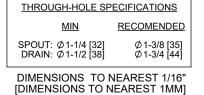
- Product meets or exceeds the following:
- ASME A112.18.1/CSA B125.1
- NSF/ANSI 61 & NSF/ANSI 372
- CEC/DOE
- Commonwealth of MA
- EPA WaterSense High Efficiency Lavatory
- ADA compliant





5201-1





SPECIFICATIONS SUBJECT TO CHANGE WITHOUT NOTICE

2" MAX

[51]

6<u>/</u> [163]