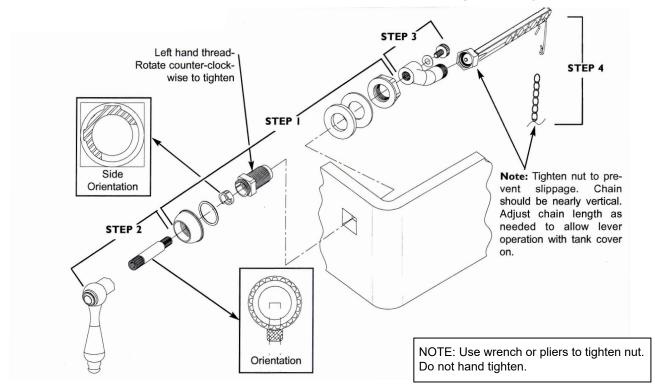
### UNIVERSAL TANK LEVER INSTRUCTIONS

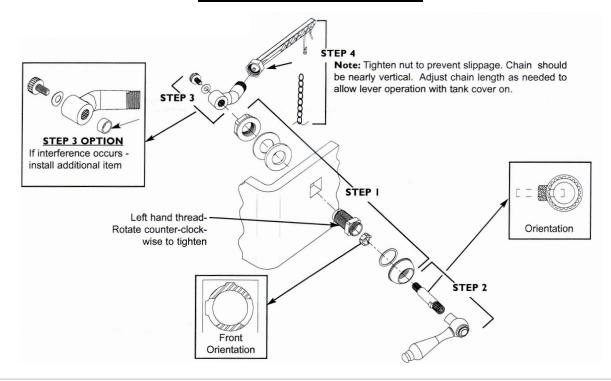
MODEL: XX-0.11-\_\_\_

### SIDE MOUNT INSTALLATION

FITS MOST TOILETS. CHECK SPECIFICATIONS ON BACK PAGE CAREFULLY BEFORE INSTALLATION.



#### FRONT MOUNT INSTALLATION



### WATERMYRK DESIGNS 11/9/2020

#### UNIVERSAL TANK LEVER INSTRUCTIONS

MODEL: XX-0.11-\_\_\_ (TOILET HANDLE NOT SHOWN) FITS MOST TOILETS. CHECK SPECIFICATIONS BELOW CAREFULLY BEFORE INSTALLATION.

SIDE MOUNT

**CONFIGURATION** 

NOTE: NOT TO SCALE



= MINIMUM CLEARANCE AREA

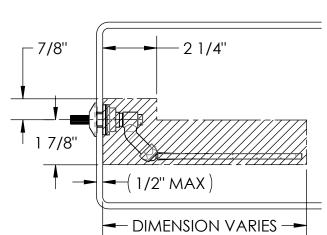
# **FRONT MOUNT CONFIGURATION** - 7/8" 1 7/8' 2 1/2" - 1 5/8" (1/2" MAX) 7/8'' -7/8' - DIMENSION VARIES 🖚 - 7 3/8" - 6 3/8" -5 3/8" -4 3/8" -0 0 0

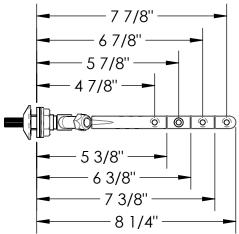
4 7/8" -

- 5 7/8" -

- 6 7/8'' -

- 7 3/4" -





Meets the applicable requirements of ASME A112.18.1-2005/CSA B125.1-05, entitled "Plumbing Supply Fittings"

## WATERMYRK DESIGNS 11/9/2020