

INSTALLATION GUIDE





CHROME(CH)







OPERATING SPECIFICATIONS

opera in wall lav faucet single handle



FEATURES

Integrated Control

OPERATING PRESSURE

Minimum: 15 psi Maximum: 75 psi

Above 90psi it may be necessary to install a pressure reducer

OPERATING TEMPERATURE

Maximum: 176°

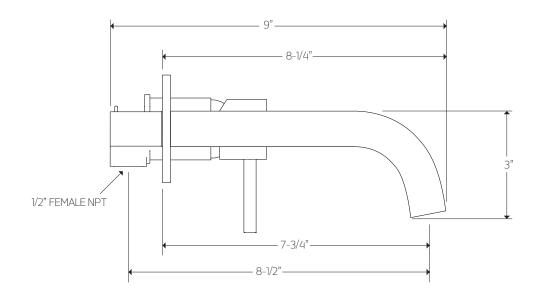
FLOW RATE

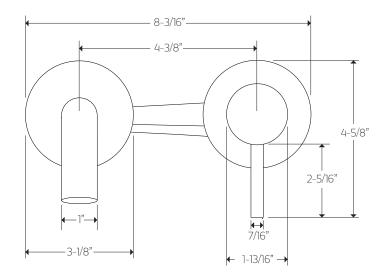
1.2 USGPM

APPROVALS



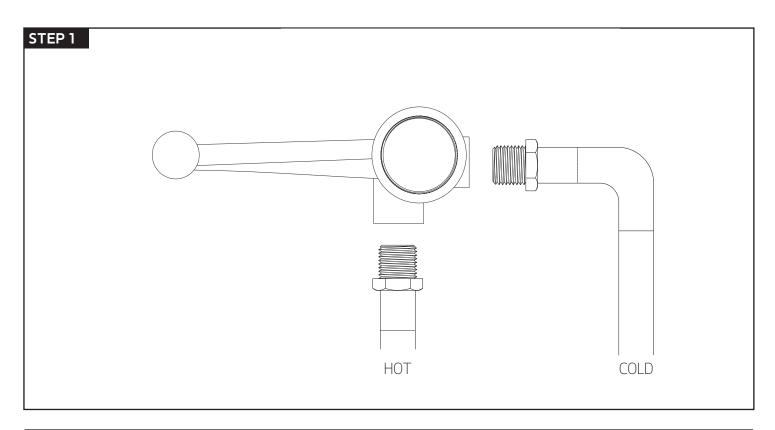
PRODUCT DIMENSIONS

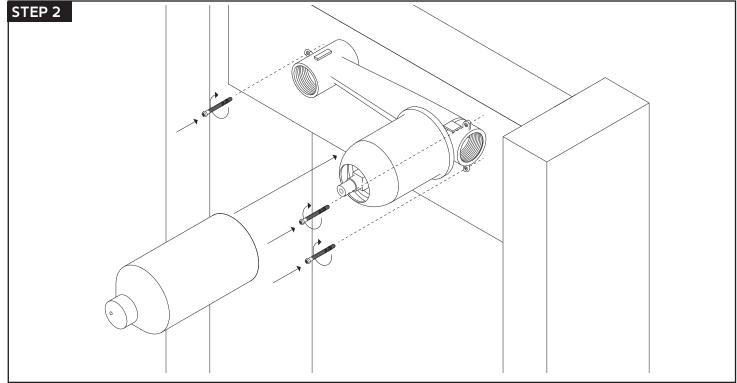




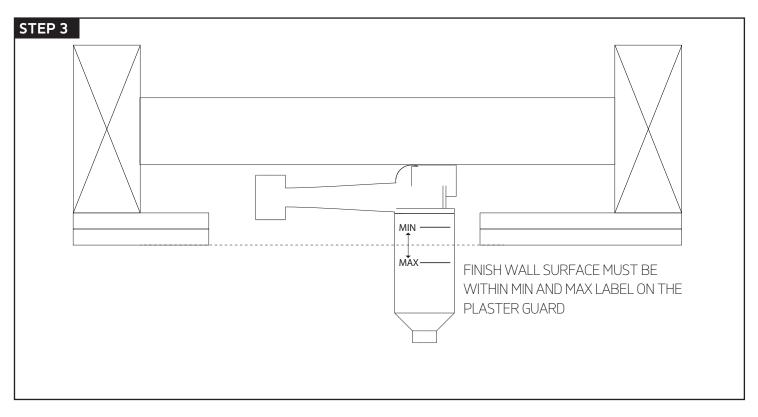
artos®

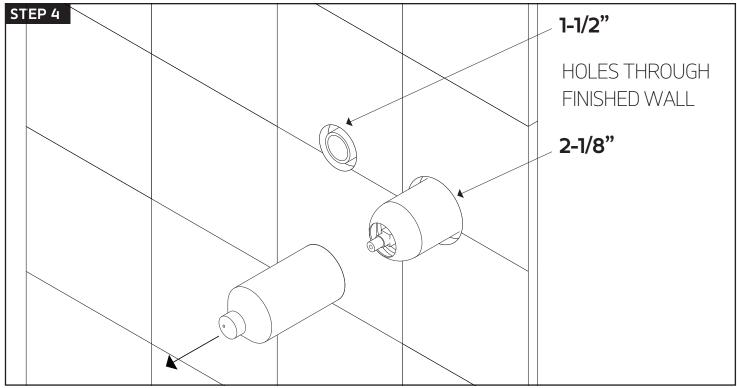
F501-8-1





INSTALLATION STEPS





WESTOVER, INC

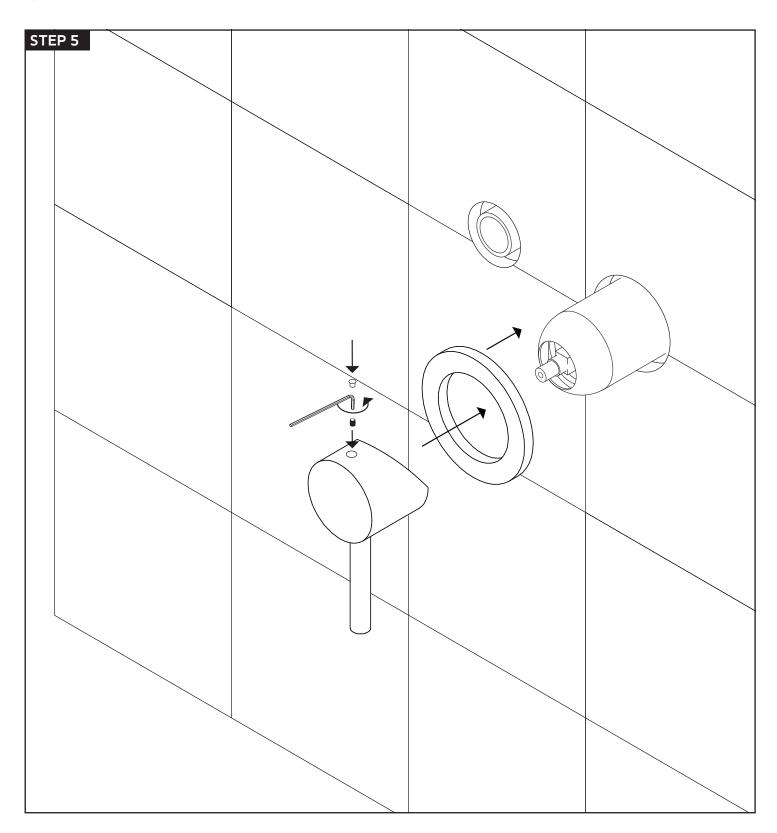
13305 B STREET OMAHA, NEBRASKA 68144

WWW.ARTOS.US.COM

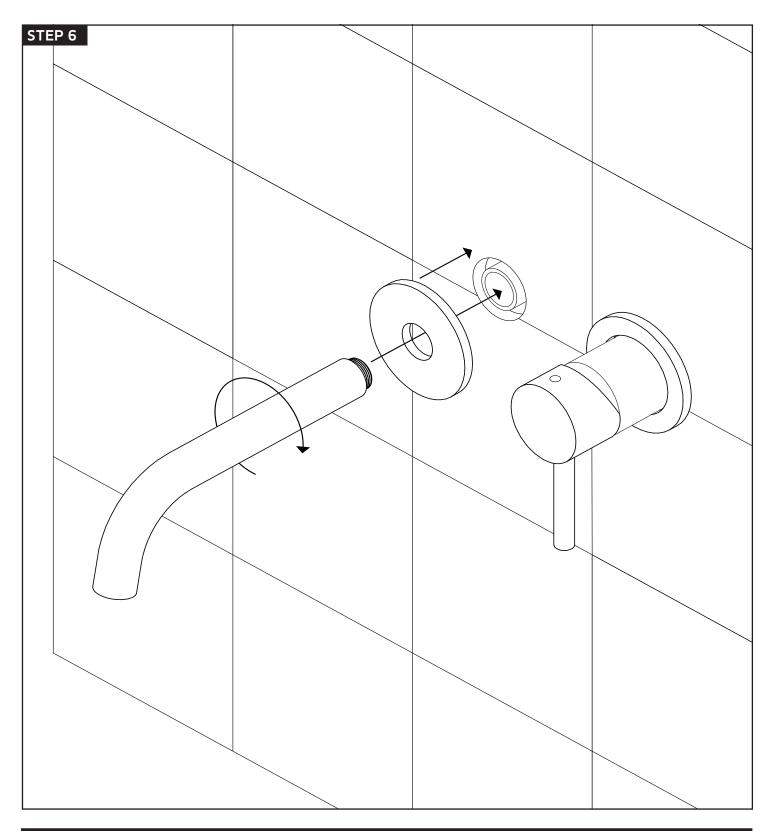
T:877.927.8679

artos®

F501-8-1



INSTALLATION STEPS

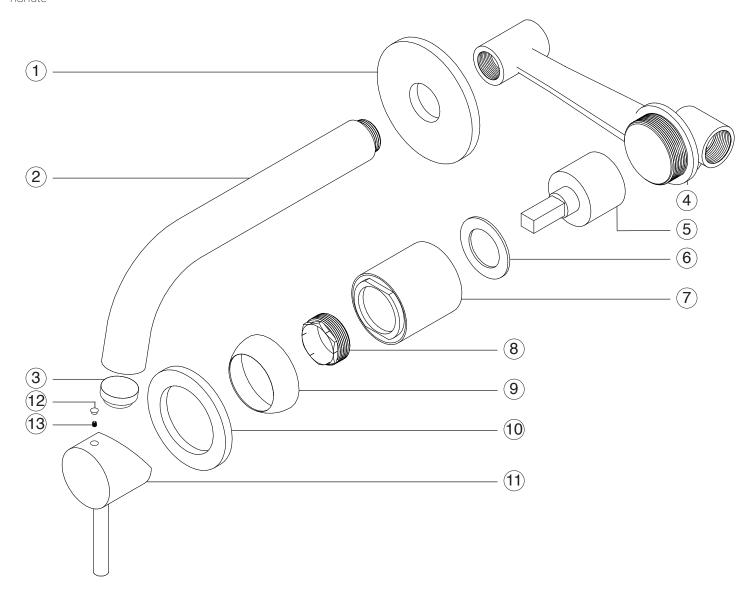


WESTOVER, INC 13305 B STREET OMAHA, NEBRASKA 68144 WWW.ARTOS.US.COM T:877.927.8679

artos®

F501-8-1

PARTS BREAKDOWN



- (1) SPOUT ESCUTCHEON PLATE F501-8-1 XP1
- **2) FAUCET SPOUT** F501-8-1 XP2
- 3 FAUCET AERATOR F501-8-1 XP3
- 4 **VALVE BODY** F501-8-1 XP4
- (5) **CARTRIDGE** F501-8-1 XP5
- (6) CARTRIDGE GASKET F501-8-1 XP6
- (7) CARTRIDGE HOUSING F501-8-1 XP7
- (8) CARTRIDGE SECURING NUT F501-8-1 XP8
- 9) DRESS RING F501-8-1 XP9

- (10) CONTROL HANDLE ESCUTCHEON F501-8-1 XP10
- (11) **CONTROL HANDLE** F501-8-1 XP11
- **12 CONTROL HANDLE CAP** F501-8-1 XP12
- (13) CONTROL HANDLE SET SCREW F501-8-1 XP13



CARE & MAINTENANCE

opera in wall lav faucet single handle

For best results, keep the following in mind to retain the high quality finish of your artos faucets:

- •Use a soft, dampened sponge or cloth. On no account should you use an abrasive material such as a brush, scouring pad or steel wool to clean surfaces.
- Test your cleaning agent solution on an inconspicuous area before applying to the entire faucet.
- Wipe surfaces clean and rinse completely with water immediately after applying cleaning agent.
- An ideal cleaning technique is to rinse faucet thoroughly and blot dry any water from the surface after each use.

LIMITED LIFETIME WARRANTY

Artos® Limited Lifetime Warranty

Artos® faucets have been manufactured under the highest quality and manufacturing standards. Artos® faucets are guaranteed for life against leaks and manufacturing defects for as long as the original consumer purchaser owns it. This warranty applies to installations in the US, Canada and Mexico (North America). Commercial, Industrial or business uses are warranted for a period of one year from the original date of purchase.

This warranty is non-transferable and applies exclusively to the original owner or end-user. If a defect is found during normal use, Artos® will, at its election, repair, replace or make an appropriate adjustment. Damage caused by accident, misuse, abuse, improper installation or alteration will void the warranty. This warranty does not cover replacement parts where damage is caused by normal wear and tear. Labor charges, installation or other incidental or consequential costs will not be covered.

Replacement parts that qualify for warranty repair can be obtained by contacting Artos® at 1-877-9ARTOS9 or by e-mail at info@artos.us.com. Proof of purchase (original sales receipt) from the original consumer purchaser must accompany all warranty claims. When submitting your claim in writing, please provide your name, address and telephone number.

Please register this product online at WWW.ARTOS.US.COM

Item No: F 501-8-1

Serial No: