Metal Drawer Box Installation Instructions for the MDB-164-xxx



IMPORTANT:

Before you begin, make sure you familiarize yourself with all the parts and fully read the instructions.

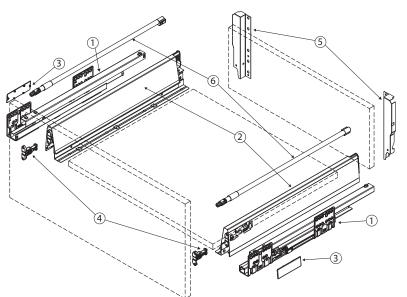
CUSTOMER SERVICE:

Toll-free customer help line available weekdays between 7:00am and 6:00pm Central Time at 800-463-0660.

TOOLS NECESSARY:

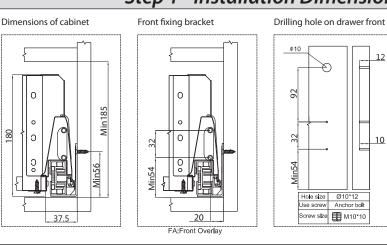
Screw gun or Phillips screwdriver and tape measure. NOTE: If screw gun has a clutch, set to lowest setting so as not to over tighten and/or strip screws.

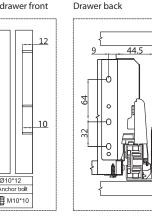
PARTS IDENTIFICATION:

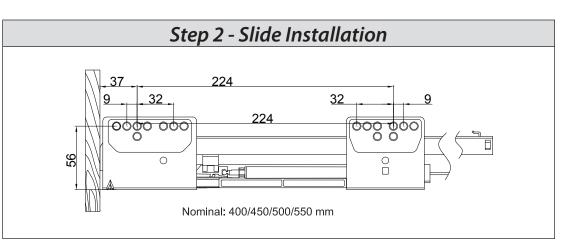


	1	Cabinet profiles: (L/R)	2X
	2	Drawer profiles: (L/R)	2X
	3	Side cover plate	2X
4	1	Front fixing bracket	2X
1	5	Rear connecting bracket (L/R)	2X
6	5	Gallery Rail	2X

Part Dimensions						
Item No.	Nominal length	Internal drawer length	Min. installation length of drawer			
MDB-164-400	400mm	374mm	410mm			
MDB-164-450	450mm	424mm	460mm			
MDB-164-500	500mm	474mm	510mm			
MDB-164-550	550mm	524mm	560mm			







Step 1 - Installation Dimensions

