SHOWER Canterbury Pressure Balancing Shower Set (Rough & Trim) G-7115-LC1S



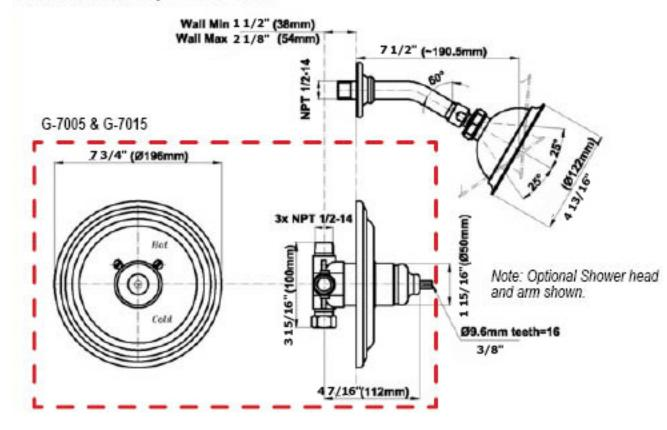


Information

- 1/2" Rough Valve, Trim Plate, and Handle
- 5" Showerhead with 5" Arm & Flange
- Showerhead flow rate≤ 1.8 max gpm
- 1/2" Rough Valve Flow Rate ~7.5 gpm @60 psi
- Optional extension kit
- ADA
- CALGreen

Complete Shower Set G-7115

Trim and Valve Kit Only G-7005 & G-7015



Trim Only G-7015-XX

Includes one of the following handles:

Model	Series
S1	Eleganté, Chanteaux
S2	Eleganté, Chanteaux
LM2	Eleganté, Atlantis
LM10S	Pesaro
LM15S	Chanteaux, Nantucket
LM20S	Bali
LM22S	Lauren
C2S	Atlantis
C3S	Pesaro

SHOWER Concealed Pressure Balancing Valve Rough **G-7005**





Information

- Anti-scald protection
- 1/2" universal inlets/outlets with male threads
- Built-in service stops
- For use with shower only configuration
- Supplied with protective plastic guard

Finishes







Nickel



Olive Bronze

Chrome

Polished

Steelnox® (Satin Nickel)





Product Features

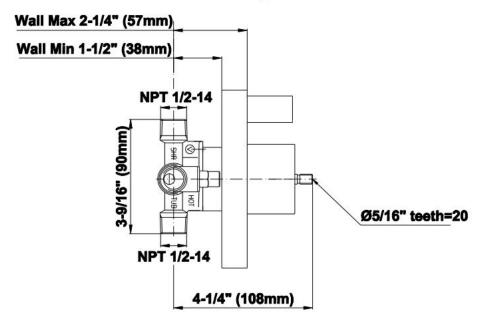
- Anti-scald protection
- 1/2" universal inlets/outlets with male threads
- Built-in service stops
- For use with shower only configuration
- Supplied with protective plastic guard

Warranty

Limited lifetime warranty

For complete warranty information go to www.graff-faucets.com/en/info/faqs

Pressure Balance Rough G-7005







Information

- Single metal lever handle
- Decorative trim plate
- Use with G-7005 pressure balancing rough valve for shower-only configurations
- To complete package, you must order rough valve

Nickel

• ADA

Finishes





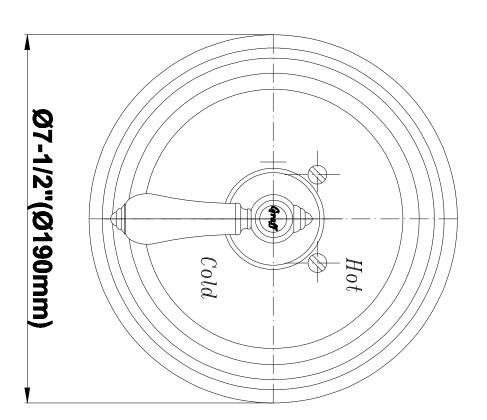


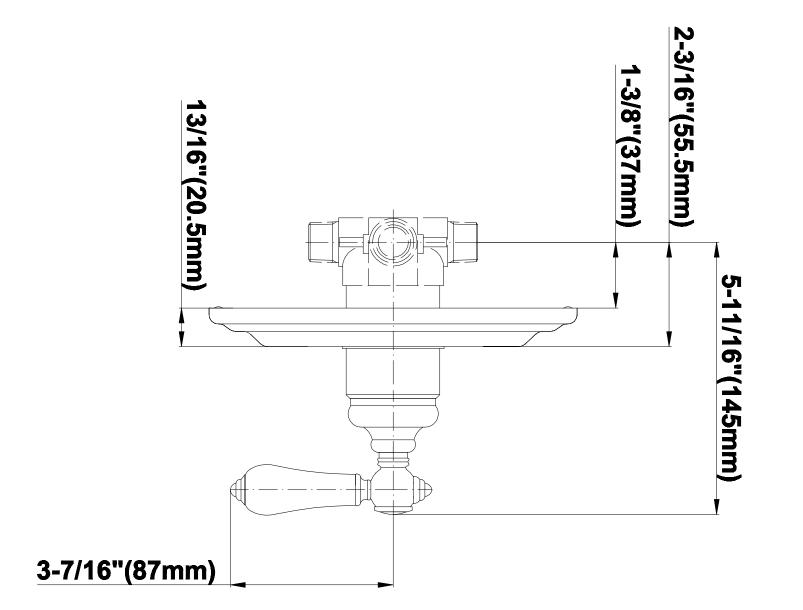
Olive Bronze

Polished Polished Chrome

Steelnox® (Satin Nickel)

G-7015





n c







Information

- Includes arm and flange
- 1/2" NPT male thread inlet
- For use with all showerheads (especially G-8420, G-8440 and G-8450)

Finishes



Olive Bronze





Polished Steelnox® Nickel (Satin Nickel)

