

# SHOWER BASES ROUGE 6032 LEAK-BARRIER

59 7/8" x 31 7/8" x 3 3/8"

#### GENERAL OPTIONS

Acrylic Colors: White

#### COMPATIBLE DOORS 6032 ALCOVE

AZELIA 60 (front panels only)

Chrome/Clear EXALT 60 (front panels only)

Chrome/Clear

EXALT 60 BLACK (front panels only)

Chrome/Clear SELLA 60 (front panels only)

Chrome/Clear

#### COMPATIBLE DOORS 6032 CORNER

AZELIA 6032 (Front panels and return glass panel)

Chrome/Clear


EXALT 6032 (Front panels and return glass panel) Chrome/Clear

EXALT 6032 BLACK (Front panels and return glass panel)

Chrome/Clear

SELLA 6032 (Front panels and return glass panel)

Chrome/Clear



21.16612.4086.10




PRODUCT DESCRIPTION:	
Contemporary style 48hrs/5 days	
Integrated tiling flange	
Acrylic thermoformed and reinforced with fiberglass	
Left or right drain	
Acrylic drain cover	
Leak-barrier	
BOX SIZE:	
62 1/2" x 34 3/4" x 5 1/4"	
NET WEIGHT:	GROSS WEIGHT:
37 lbs	49 lbs



21.16612.4582.10



6835, rue Picard, Saint-Hyacinthe (Québec) J2S 1H3 Téléphone: (450) 773-7058 - produitsneptune.com



UPC®



**Certification ECORESPONSIBLE** First manufacturer of bathroom products in North America to be certified ecoresponsible.



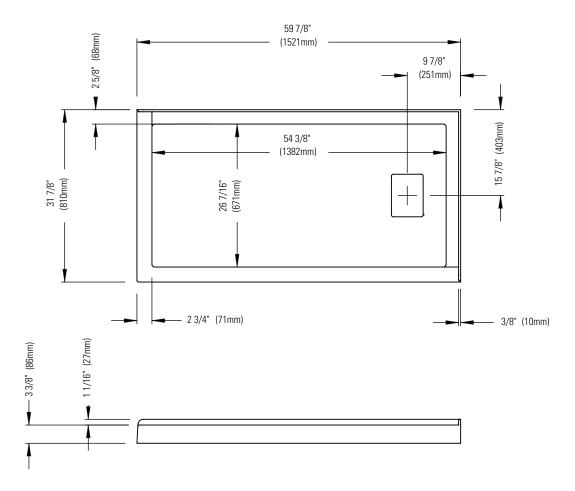
+

REV: 08-19



### **ROUGE 3260 D 2BD/60**

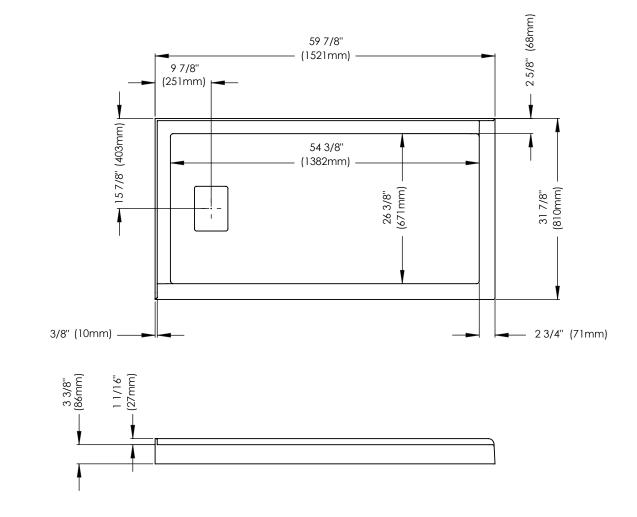
Shower base





## **ROUGE 3260 G 2BG/60**

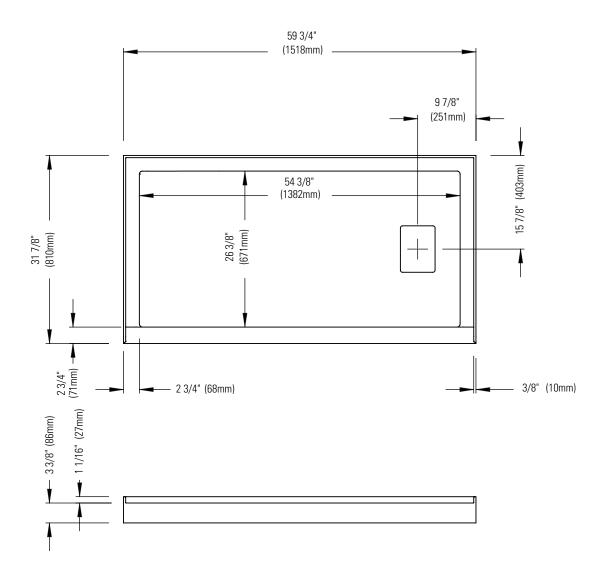
Shower base





### ROUGE 3260 D 3B/60

Shower base





### ROUGE 3260 G 3B/60

Shower base

