MOEN®

Model Number	Faucet Holes	Depth Inches	Drain Placement	ADA/FHA Compliant*
GS221963B	3	7"	Rear	FHA
GS221964B	4	7"	Rear	FHA
GS221983B (Pictured)	3	6-1/2"	Rear	ADA/FHA
GS221984B	4	6-1/2"	Rear	ADA/FHA

SINK DESCRIPTION

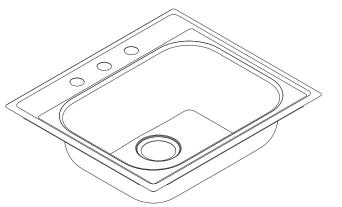
- 2200 Series single bowl drop in sink
- 22 gauge stainless steel, matte bowl finish
- U-channel mounting system
- SoundSHIELD[™] sound absorbing system

WARRANTY

- Lifetime limited warranty to the original homeowner
- 10 year limited warranty when used in a Multi-family installation
- 5 year limited warranty when used in a Commercial installation
- Visit www.moen.com/customer-support/warranty for complete details and limitations

SINK DIMENSIONS

- Overall: 25" x 22"
- Bowl: 21" x 15-3/4"
- Drain Size: 3-5/8"



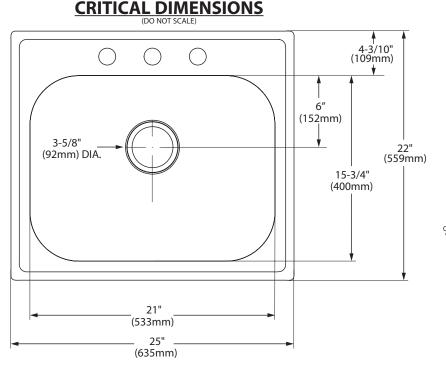
Specifications

CUT OUT DIMENSIONS

• 24-3/8" x 21-3/8" with 1-1/2" corner radius, tolerance of plus or minus 1/16" is acceptable

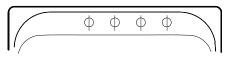
STANDARDS

- Third party certified to meet ASME A112.19.3/CSA B45.4 and all applicable specifications referenced therein
- *ADA/FHA Sink compliant to ADA (ICC A117.1) and FHA accessibility specifications when installed to these required standards. Always consult with your local building department for the specific installation requirements.
- ***FHA** Sink compliant to FHA accessibility specifications when installed to these required standards. Always consult with your local building department for the specific installation requirements.

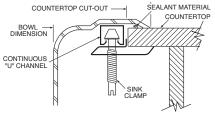


Faucet Hole Configurations

1-3/8" (35mm) diameter faucet holes 4" (102mm) Center







MADE **USA**

FOR MORE INFORMATION CALL: 1-800-BUY-MOEN www.moen.com