36" LYDRA FLUTED DOUBLE BOWL FARMER KITCHEN SINK

Cat. No

FSBDB6502-BM





Features:

- ► Natural bamboo
- ► Double bowl
- ► Eco-friendly material
- ► Fluted design, smooth plain front on opposite side
- ► Accommodates 3-1/2" drain
- ► Rim 1-1/4"
- ➤ Suitable for exposed front or under counter installation
- ► Surface is sanded and sealed
- ► Surface is protected with 4 coats of polyurathane

Finish:

BM Bamboo

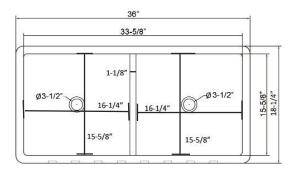
Top Measurements:

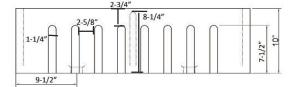
W: 36" D: 18-1/4" H: 10"

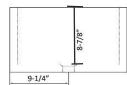
Bottom Measurements:

16-1/4" x 15-5/4" - 16-1/4 x 15-5/4"

*Please do NOT cut hole without actual product.







Interior Bowl Dimensions:

Basin Interior: 33-%" L x 15-%" W

Basin Depth: 8-%"

Dimensions of fixture are nominal and may vary. Dimensions and specifications subject to change without notice.