## PALMER 6636

DESIGNER COLLECTION

#### PVC Systems Include:

- 4 Fully directional adjustable PVC jets
- 2 Jumbo Rotating adjustable flow PVC jets
- 2 Jumbo Rotating Jets
- Anti-vortex safety suction
- Color matched system trim
- HydroOzone ozone sanitation system
- Rigid PVC piping
- Self draining pump and system
- Soft Touch electronic on/off control with 30-minute integral times
- 2.25 HP single speed pump
- Cable waste and overflow
- Requires 20 Amp Dedicated GFCI









HYDRO SYSTEMS

#### OPTIONS:

- \*Colonial Grab Bars
- \*Integral waste and overflow (linear)
- \* Chromatherapy-LED Lighting System
- Chromatherapy-LED Mini Spotlights
- Indulge System

29132 Avenue Paine. Valencia, CA, 91355

- Microban Antibacterial Protection
- Extra high density fiberglass
- Custom jet and pump locations
- Additional directional Jets
- Swirling, Rotating, or Jumbo Jets

- Micro Therapy Jet
- Integral waste and overflow (circular)
- Masseuse Pillow
- 1.5 HP Variable Speed Pump (digital temperature display optional)
- Electronic low water protection
- In-line heater
- Hydro Fusion
- Hydro Coat
- Hydro Express quick ship

Family Ouned And Operated Since 1978 661.775.0686 | hydrosystem.com

\* Indicates options that are shown (listed in order from top to bottom/ left to right)

HS

### PALMER 6636 Designer collection

# HS

#### As SHOWN:

Soaking Only Tub

#### Features Shown:

Overflow location

#### Also Available:

- Whirlpool
- Thermal Air
- Combo

#### SIZE:

66.36.22

#### WATER CAPACITY:

70 Gallons

#### WEIGHT:

85 - 125 Pounds

#### DROP-IN INSTALLATION DIMENSIONS:

- (L)ength- 64"
- (W)idth- 34"
- (H)eight- 22"

#### STANDARD ELECTRICAL REQUIREMENTS:

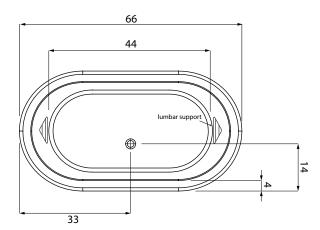
- Whirlpool System | One 20 Amp Dedicated Circuit
- Thermal Air System | One 15 Amp Dedicated Circuit
- Combo System | One 15 Amp Dedicated Circuit and One 20 Amp Dedicated Circuit
- Indulge System | One 15 Amp Dedicated Circuit
- Hydro Fusion (1500 Watts) | One 15 Amp Dedicated Circuit
- Hdyro Fusion (600 Watts) | One 6 Amp Dedicated Circuit
- Variable Speed Pump | One 20 Amp Dedicated Circuit
- Inline Heater (1500 Watts) | One 20 Amp Dedicated Circuit

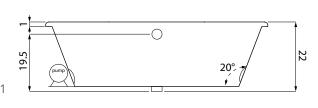
\*When combining systems, contact Hydro Systems for electrical requirements\*

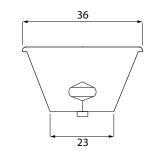
#### ACRYLIC TUB

•

- Acrylic models finished in 1/8" thick layer of deep lustrous acrylic
- Extra thick reinforced fiberglass
- Pre-wired pump on pump platform (standard pump location only)
- Integral E-Z level platform facilitates installation
- Tub must be set in mortar base
- When adding linear option, p-trap is located directly below waste







#### CODES AND COMPLIANCES

Massachusetts code File no: P1-0614-491



HYDRO SYSTEMS Family Owned And Operated Since 1978 29132 Avenue Paine. Valencia, CA, 91355 661.775.0686 | hydrosystem.com All specifications and options subject to change without notice please contact a Hydro Systems representative for more information. Certain options or altering the pump/blower location may cause the pump/blower to extend beyond the tub decking. For cutout dimensions wait for unit to arrive. All specifications subject to change without notice.