


## Deanna

The gracious comfort of the Deanna features builtin armrests and headrest, with the soft oval contours making a sophisticated design statement in any bathroom.

#### Available Sizes:

60"L x 36"W x 22"D 40 Gallons

60"L x 40"W x 22"D 45 Gallons



#### Acrylic Tub - construction features

**Acrylic** models finished in 1/8" thick layer of deep lustrous acrylic.

Extra thick reinforced fiberglass.

**Pre-wired** pump on pump platform (standard pump location only)

**Integral E-Z** Level platform facilitates installation.

Non-skid bottom.

#### **PVC Systems – include:**

6 Fully directional adjustable PVC jets

**Anti-vortex** safety suction. *Color matched* system trim

HydrOzone ozone sanitation system

Rigid PVC piping

Self draining pump and system

**Soft Touch** electronic on/off control with 30-min. integral timer

2.25 HP Single Speed Pump

Cable waste & overflow

#### **Hydro Systems – Options:**

**Available** as Tub only, Thermal Air, Whirlpool or Combo

Microban Antibacterial Protection

Extra High Density Fiberglass

Custom jet and pump location

Plated Metallic finish

Additional directional Jets

Swirling, Rotating, or Jumbo Jets

Micro Therapy Jet

Integral Waste & Overflow

**1.5 HP** Variable Speed Pump (digital temperature display optional)

Electronic low water protection

In-line Heater

**Chromatherapy-LED** Lighting System

Chromatherapy-LED Mini Spotlights

**Mood Light** 

**Grab Bars** 

**Back Masseuse** 

**Neck Masseuse Pillow** 

**Hydro Fragrance** 

**Hydro Fusion** 

**Hydro Coat** 

Hydro Express quick ship

### Approvals & Listings

Commonwealth of Massachusetts UPC & USPC - US & Canada













# Deanna





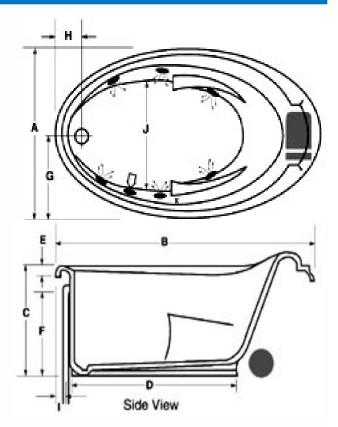




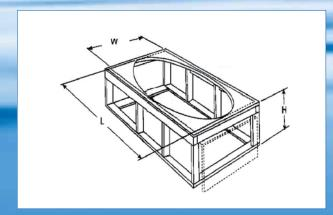
➡♠ Anti-vortex suction

AS SHOWN: • Overflow location Whirlpool option w/ standard jets

ALSO AVAILABLE: Soaking Tub Only, Whirlpool, Thermal Air, Combo



Model	GC	AC	Α	В	С	D	E	F	G	Н	- 1	J	Jet	Pump	Wat.Cap.
6036	N/A	1	36"	60"	22"	38"	1¼"	19½"	18"	8"	2¼"	26"	6	2.25	40 gal.
6040	N/A	1	40"	60"	22"	38"	1¼"	19½"	20"	8"	2¼"	30"	6	2.25	45 gal.
Amp	Volt	Brea	aker	Dedicated Service											
13.5	120	20 a	amp	GFCI Protected											



Island Drop-In									
Model	(L)ength	(W)idth	(H)eigth Finish						
6036	58"	34"	21¾"						
6040	58"	38"	21¾"						

Disclaimer: Certain options or altering the pump/blower location may cause the pump/blower to extend beyond the tub decking.

For cutout dimensions wait for unit to arrive.

All specifications subject to change without notice.