

Decorative Grab Bar

SMOOTH END WITH CONCAVE BASE

Features

- · All brass construction
- 1-1/4" diameter bar
- · Concealed mounting
- Mounting hardware included



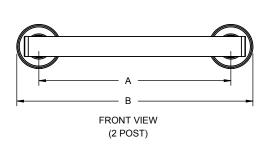
9412D-45 9418D-45 9424D-45 9430D-45 9436D-45 9442D-45 9448D-45

Codes/Standards Applicable

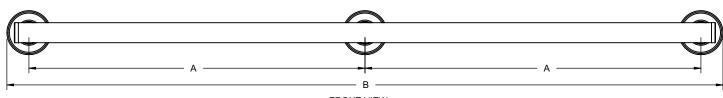
Product meets or exceeds the following:

· ADA compliant

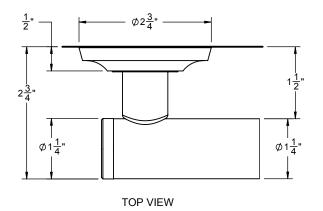
9418D-45 SHOWN

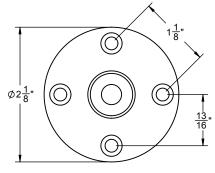


	DECORATIVE GRAB BAR	DIM. A	DIM. B
2 POST	9412D-45	12"	14 3 "
	9418D-45	18"	20 3 "
	9424D-45	24"	26 3 "
	9430D-45	30"	32 3 "
	9436D-45	36"	38 4 "
3 POST	9442D-45	21"	44 3 "
	9448D-45	24"	50 ³ / ₄ "



FRONT VIEW (3 POST)





WALL MOUNT FLANGE

(8X) - 2 POST GRAB BAR
#8 X 1-3/4" PHILLIPS HEAD SCREW

(12X) - 3 POST GRAB BAR
#8 X 1-3/4" PHILLIPS HEAD SCREW

ALL DIMENSIONS SHOWN TO NEAREST 1/16"

SPECIFICATIONS SUBJECT TO CHANGE WITHOUT NOTICE